

Community Health Needs Assessment (CHNA) Report

WELLSTAR PAULDING HOSPITAL

Identification and assessment of the health needs of the community served by WellStar Paulding Hospital. Submitted in fiscal year ended June 30, 2013 to comply with federal tax law requirements set forth in Internal Revenue Code section 501(r) and to satisfy the requirements set forth in IRS Notice 2011-52 and the Affordable Care Act for hospital facilities owned and operated by an organization described in Code section 501(c)(3).



Community Health Needs Assessment (CHNA) Report / 2013

WellStar Paulding Hospital

600 West Memorial Drive | Dallas, GA 30132

WellStar CHNA Principal Assessor:

Allen M. Hoffman, MD, Executive Director, WellStar Community HealthCare 52 Tower Road, Marietta, GA 30060

Organization Operating Hospital Facility:

600 West Memorial Drive, Dallas, GA 30132

Paulding Medical Center, Inc./ EIN#: 58-2095884

Senior Leadership Oversight:

Kim Menefee, Senior Vice President, Public and Government Affairs, WellStar Health System

Date of written CHNA report: May 15, 2013

Website CHNA report is publicly available: www.WellStar.org/chna2013

Date CHNA report made publicly available: <u>June 30, 2013</u>

Date CHNA report required to be made

publicly available (per Notice 2011-52): June 30, 2013

A Community Health Needs Assessment (CHNA) was conducted in order to comply with federal tax law requirements set forth in Internal Revenue Code section 501(r) requiring hospital facilities owned and operated by an organization described in Code section 501(c)(3) to conduct a community health needs assessment at least once every three years. The required written plan of implementation strategy is set forth in a separate written document. This written plan is intended to satisfy each of the applicable requirements set forth in IRS Notice 2011-52 regarding conducting the CHNA for the Facility.



Table of Contents

1.	Executive Summary	1
	Overview	
	Objectives and Key FindingsMethodology	
	Emergent Themes	
2.	Introduction	15
3.	Community Served	16
•	 Defined, Determined and Described 	
	Maps	
4.	Community Collaboration and Process	26
5.	Data Collection, Process and Methods	30
	 Rationale for Common Indicators 	
	 Secondary Data Sources 	
	Primary Data Sources	
	Information Gaps	
	Health Indicators	
	 Process for Collection, Review and Interpretation of Data 	
6.	Community Health Needs	42
	 Description of Prioritized Identified Health Needs 	
	 Methodology and Criteria for Selection 	
7.	Community Facilities, Assets and Resources	48
8.	Appendix	49
_ .	· · la la a · · a · · ·	13

Overview:

Recognized as the fifth most integrated healthcare delivery system in the country, **WellStar Health System** is one of the largest not-for-profit health systems in Georgia and serves a population of nearly 1.3 million residents in five counties. The vision of WellStar is to deliver world-class healthcare. A national leader in the transformation of healthcare delivery, WellStar launched two initiatives in late 2012 – the Center for Health Transformation and the Georgia Health Collaborative – that will have far reaching effects on healthcare both locally and nationally.

WellStar includes WellStar Kennestone Regional Medical Center (anchored by WellStar Kennestone Hospital) and WellStar Cobb, Douglas, Paulding and Windy Hill hospitals; the WellStar Medical Group; Urgent Care Centers; Acworth Health Park; Health Place; Homecare; Hospice; Atherton Place; Paulding Nursing Center; and the WellStar Foundation.

To assess the current health and well-being of the communities served, **WellStar Paulding Hospital** conducted a Community Health Needs Assessment (CHNA), a collaborative effort involving hospital leadership, public health agencies, Cobb2020, and a diverse coalition of community stakeholders. Partners represented a broad knowledge based of the hospital's primary service area of Paulding County and some outlying zip codes determined by utilization.

Online posting of this written report detailing the evidence-based CHNA process spanning from April 2011 to June 2013, means WellStar Paulding Hospital has complied with the public display of this written report with the Internal Revenue Service and the Affordable Care Act (ACA) tax law requirements section 501(r). The law requires hospital facilities owned and operated by an organization described in Code section 501(c)(3) to conduct a community health needs assessment once every three years.

To assess the current community health status and capture a broad base of input, collaborators engaged a strategic process called Mobilizing for Action Through Planning and Partnerships (MAPP)³ launched by

¹"A community health needs assessment is a systematic process involving the community, to identify and analyze community health needs and assets in order to prioritize these needs, and to plan and act upon unmet community health needs." Assessing and Addressing Community Health Needs, Discussion Draft March 2011, Catholic Health Association.

²The CHNA process for WellStar Health System included Cobb and Douglas Public Health, Cherokee Public Health, Bartow Public Health, Northwest Georgia Health District (Rome)(Bartow and Paulding County), North Georgia Health District (Dalton)(Cherokee County).

³ MAPP developed by the National Association of County and City Health Officials (NACCHO) and the federal Centers for Disease Control and Prevention(CDC) to provide a framework for community-driven strategic planning for improving community health. Since its inception in 2001, MAPP is used by more than 700 local health departments nationwide.

Cobb & Douglas Public Health (CDPH). MAPP provides the framework for creating a community-driven health improvement plan through different assessments to evaluate:

- Prevalent health issues
- Health issues that are important to the community members
- Availability of health services
- Forces that impact community health

This process enabled WellStar Paulding Hospital to collaborate with public health experts, the private sector and the community to fulfill community benefit⁴ requirements and assess health needs.

To enact these health needs assessments, a coalition was formed in Cobb County called the Cobb2020 partnership,⁵ the springboard for WellStar Paulding Hospital's CHNA work. It consists of partners from more than 20 sectors including:

- Local and State Public Health
- Hospitals
- Community mental health
- Existing healthcare alliances and groups
- Federally Qualified Health Clinics (FQHCs), free and community-based clinics
- Community and business leaders
- State and national organizations- Georgia Department of Public Health and the Centers for Disease Control and Prevention (CDC)
- Other organizations and individuals serving vulnerable populations: faith-based, medically underserved, low-income, minority, seniors, and chronic diseases

Much of the data in this written report was gleaned from research collected and processed by the Cobb2020. WellStar Paulding Hospital's lead needs assessor served in numerous capacities with Cobb 2020 and provided leadership in engaging Public Health and community stakeholders from Paulding County and overlapping service area counties in the process.

CHNA collaborators served in critical roles including assessment implementation team and workgroup members, key informants, consultants, and community focus group facilitators and surveyors. The community collaborative was foundational in designing an innovative and integrated partnership among health sectors and providing a broader channel for communication.

⁴ Community benefit is central to the mission of non-profit hospitals and is the basis for their tax exemption. New revisions to the Internal Revenue Code now require hospitals to take a more strategic approach with CHNA and implementation strategy requirements. Source: *MAPP and Non-Profit Hospitals: Leveraging Community Benefit for Community Health Improvement*. National Association of County & City Health Officials, Fact Sheet, July 2010.

⁵Cobb2020 is a partnership of community organizations and individuals that contribute to the delivery of essential health service in Cobb County. Their mission is to promote wellness, prevention and sustain quality of life of the community. Funded through the Cobb & Douglas Public Health Department by a federal Community Transformation Grant supported by the Centers for Disease Control and Prevention (CDC).

To meet the assessment and analysis objectives, more than 25 meetings encompassing close to 200 hours were invested from July 2011 (initial needs assessment meeting with CDPH) to June 2013 (WellStar Health System's Board of Trustees meeting).

As a 501(c)(3) not-for-profit hospital organization, many of WellStar Paulding Hospital's resources are allocated and reinvested to improve community health and care for the uninsured. To meet mandated federal requirements, the prioritized health needs of the community assessed in this written report must intersect with an outcomes-based, strategic community benefit plan.

This report serves as the bedrock for a community-wide implementation strategy⁶ for this plan to address how the assessed, prioritized healthcare needs of the community served by WellStar Paulding Hospital will be enacted.

For the implementation plan to effectively improve outcomes, the ability to influence the community stakeholders to move from rows to circles is required. This subtle shift in posture represents a new model of cooperation to more effectively and cost-efficiently meet the complex health needs and issues of vulnerable populations.

WellStar Paulding Hospital began the reorientation process by examining the following community benefit ACA qualifiers:⁷

- Identifying community health needs
- Improving access to healthcare services
- Enhancing health of the community
- Advancing medical or health knowledge
- Reducing the burden of government or other community efforts

By helping connect the fragmented local public health system into a unified coalition for a healthier community, WellStar Paulding Hospital and its assessment partners have collaboratively and proactively taken the first step toward innovating and improving the community's model for care. Together, increasing the investment into preventing and managing chronic disease ultimately leads to decreasing need for unreimbursed care which totaled \$231 million for WellStar Health System in 2012. Nearly \$100 million was spent on indigent and charity care in 2012, with over \$5 million provided by WellStar Paulding Hospital.⁸

⁶An implementation strategy is the hospital's plan for addressing community health needs, including health needs identified in the community health needs assessment. The implementation strategy is also known as the hospital's overall community benefit plan.

⁷Qualifiers for meeting the new Patient Protection and Affordable Care Act (ACA) "community benefit" law.

⁸Historically, the majority of community benefit funds are spent on charity care (WellStar Paulding Hospital invested over \$5 million on charity care), while a smaller portion is invested in community-based efforts such as community health improvement planning. Ten percent of all care WellStar Health System provided in FY2012 was to the uninsured population.

Health leaders reported that leveraging a full spectrum of community-based resources will yield higher quality and more accessible care. This, in turn, will help drive costs down to help the hospital achieve better population health management.

This is the linchpin for a successful community benefit program as WellStar Paulding Hospital and its community partners build and strengthen a collaborative, multi-sectorial care access team to make an indelible, sustainable mark on the community's health. This is aligned to the Internal Revenue Service definition of community benefit - "the promotion of health for a class of persons sufficiently large so the community as a whole benefits."

Community Overview:

Residents of Paulding make up the community served by WellStar Paulding Hospital with surrounding counties geographically designated to other WellStar Health System hospitals. There's no clear line of delineation as residents in surrounding counties also utilize the hospital's services.

Paulding County's population in 2012 was 151,046⁹ and continues to trend upward with a projected 2017 population of 174,782, a 15.7 percent increase. According to the 2010 Census, Paulding County experienced the largest boom of the WellStar Health System five-county service area with a 74.25 percent population increase from the 2000 Census. The median age of the service area 33.9 and is 50.99 percent female.

Research shows people who live in poverty, are uninsured and did not graduate high school have poorer health outcomes. Those three level key drivers¹⁰ are reflective of a vulnerable population's health behaviors and level of clinical care access as outlined in the table below.

<u>Table 1</u> : ¹¹	
Key Drivers of Health and Related Vulnerable Populations	

Key Driver of Health		Paulding	GA	National benchmark
Poverty	Children under the age of 18 in Poverty	16%	27%	14%
	Total population in poverty* (Living below 200% of FPL)	24.22%	35.29%**	Overall poverty is 15% (2011)
Uninsured	Uninsured population under the age of 65	18%	22%	11%
Undereducated	Low educational attainment (% of 9 th grade cohort graduating in 4 years)		71%	76%

⁹ U.S. Census Bureau statistic.

¹⁰Key drivers are powerful predictors of population health reflecting WellStar Paulding Hospital's primary service areas counties of Paulding County.

¹¹Data Sources: County Health Rankings, 2013. University of Wisconsin's Population Health Institute. *U.S. Census Bureau, 2006-2010, American Community Survey 5-Year Estimates. **American Community Survey Brief: http://www.census.gov/prod/2012pubs/acsbr11-01.pdf.

Objectives and Key Findings:

The paramount objective of WellStar Paulding Hospital's written report is to provide the groundwork and data to help transform the health of the community served.

Transformational community benefit programming reflects a healthcare model that is community-based, patient-centered, equitable, accessible, prevention-focused, efficient, timely, measurable, and safe. 12

The community input and data reveals that in order to achieve this there must be a coordinated and unified hospital and community-wide shift from reactive care to proactive care to:

- Connect vulnerable populations to more resources to improve outcomes and lower costs
- Translate research findings into community action to improve outcomes and lower costs

WellStar Paulding Hospital CHNA objectives coupled with an overview of key findings are:

<u>Table 2:</u>					
WellStar Paulding Hospital CHNA Objectives and Key Findings					
Objectives	Key Findings				
I. To identify community collaborators to engage, invest and become stakeholders in the community assessment and long-term community benefit programs	See Community Collaboration and Process section, page 26.				
II. To assess the local public health system ¹³	The MAPP Local Public Health Systems (LPHS) Assessment answered the questions: What are the components, activities, competencies and capacity of local public health system and how are the essential services being provided to the community?				
The Cobb MAPP activities and findings were shared with Paulding County Health Department – Northwest Georgia Public Health. Representatives concurred the findings were generalizable to Paulding County's health needs.	High priority/low performance of the LPHS' Essential Services performance score areas were: 1. Evaluate services (better profiling of population-based community health and identifying populations with barrier to personal health service to avoid gaps) 2. Assure workforce 3. Link to health services (connecting community to needed services) The MAPP Forces of Change Assessment examined what is occurring that affects the				
	LPHS. Ranked factors included: • Health equity • Public policies				

¹²Institute of Medicine. *Crossing the Quality Chasm.* 2001 National Academy Press, Washington D.C.

¹³ Appendix: Local Public Health System egg diagram: How it contributes to health and delivery of Essential Public Health Services in the community, page 50.

- Access to quality education
- Unstable economy
- Transient populations
- Technology
- Access to quality healthcare
- · Reducing high risk behaviors
- Aging population

Additional Paulding County-specific insights from Key Informant interviews:

- There has been a general downward trend over recent years in Paulding County largely due to erosion in economic vitality, but proximity to Metro Atlanta has brought with it improvements associated with growth such as increasing business and retail options.
- Nearly every respondent mentioned lack of access in some form including:
 -lack of insurance
 - -few providers willing to accept patients via Medicaid or Tricare
 - -an inadequate supply of low or no cost medical services especially mental health services
 - -limitations of public transportation
 - -a combination of insufficient information or knowledge on health

Objectives Key Findings

III.

To assess the health needs of the community served 14

WellStar Paulding Hospital's target populations were derived from this assessment.

Paulding Key Informant interviews revealed:

- Perceived health and quality of life are largely good, though there is acknowledgement that this does not extend to those who for various economic or other reasons are excluded from the benefits of the larger community
- Primary conditions of concern include obesity and nutrition, diabetes, teen pregnancy, drug and alcohol use, asthma, and dental care
- Care access is a dominant issue with similar barriers and challenges revealed through the Cobb MAPP strategic process
- Noted gaps in services such as pediatric medicine and other specialties

Secondary and primary data guided by health indicators¹⁵ and Cobb MAPP data:

- Health issues were not rated by residents as highly as other issues (like highly ranked issue of transportation in Cobb). 50 percent of respondents from the Cobb MAPP Survey¹⁶ didn't have a response or didn't know what the community biggest health issue was.
- Across the board, obesity and poor nutrition, health disparities and access to care were mentioned by Key Informants as primary areas and conditions of concern.
- Only two health outcomes and leading causes of death were named as the biggest health issue - five percent of respondents said cancer and two percent of respondents said heart disease.

¹⁴ See comprehensive health needs assessment covered in Data Process & Methods section, page 30 and Community Health Needs list, page 42.

¹⁵"A characteristic of an individual, population or environment which is subject to measurement and can be used to describe one or more aspects of the health of an individual or population." *Health Promotion Glossary*, World Health Organization, 1998.

¹⁶ Respondents answered the phone survey from Nov. 21, 2011 – Jan. 19, 2012 conducted by the A.L. Burruss Institute of Public Service and Research at Kennesaw State University.

	 Fair to good quality of life among the majority of community polled with Hispanic, non-white, less education and income populations ranking lower. This is also indicative of the how the availability of medical care rated among populations. Statistical data: High incidence of lung cancer, cardiovascular disease and stroke Cancer: Paulding County incidence of lung cancer ranked higher than state and national statistics. Of interest is the lung cancer incidence rate in Paulding County which ranks higher than state or national benchmarks at 93.90 per 100,000 population – the county ranks number one among the five-county WellStar Health System service area. Heart disease: Prevalence of heart disease surpasses the state and national rates. Stroke: Mortality rates in Paulding surpass both the state and the Healthy People 2020 <33.8 national benchmark ranking 42.82 per 100,000 population. Self-reported tobacco use in adults in Paulding County is 20 percent. 26 percent of adults in Paulding County are obese. The overweight population is another 36.29 percent. 24 percent of ninth graders don't graduate high school in four years¹⁷ The matters of health barriers and limited access to healthcare for disparately affected populations were dominant themes among both counties' Key Informants Low income, low education population reported more health issues that
Objectives	other demographic groups **Rey Findings**
5. To determine priorities	Thematic analysis from survey, focus group and Key Informant interviews, the County Health Rankings model and secondary data were methods used to prioritize health needs: HIGH priority needs Related to access to care: 1. Cardiovascular disease 2. Cancer (lung, breast, colon, prostate) 3. Stroke 4. Diabetes 5. Chronic obstructive pulmonary disease 6. Mental health Related to healthy lifestyles: 1. Healthy eating 2. Obesity

¹⁷Education levels positively influence a variety of social and psychological factors. Increased education improves an individual's self-perception and sense of personal control and social standing, which also have been shown to predict higher self-reported health status.

¹⁸The *County Health Rankings & Roadmaps* program is a collaboration between the Robert Wood Johnson Foundation and the University of Wisconsin Population Health Institute, 2013. www.countyhealthrankings.org.

¹⁹See *Community Health Needs* section, page 42.

	3. Smoking		
	4. Physical activity		
	5. Education		
	(These assessed priorities address the community's leading causes of death)		
	Related to improving health disparities and inequities:		
	Access to care disparity among the medically uninsured and underserved		
	Medium priority needs:		
	1. Prenatal care		
	2. Breast cancer (screening)		
	3. Prostate cancer (screening)		
	4. Colon cancer (screening)		
	5. Alcohol		
	Low priority needs:		
	1. Transportation		
	2. Air quality		
	3. Dental care		
	4. Sexually transmitted infections		
	5. Teen pregnancy		
Objectives	Key Findings		
6. To develop and implement strategies	To be outlined in the <i>Implementation Strategy</i> .		
to meet the prioritized needs of the	Centered on promoting healthy lifestyles and increasing access to care with a		
community served	collaborative, community-wide approach.		

Methodology:

To meet the cardinal objective of identifying community partners, WellStar Paulding Hospital sought the input and assistance of representatives of the Paulding County Health Department – Northwest Georgia Public Health.

The multi-year assessment process yielded more than 150 community collaborators and key stakeholders in five counties (including Paulding public health representatives and Key Informants) who demonstrated dedication to the health of the community and to future implementation strategies to reduce health disparities²⁰ and costs while improving access to preventive care, education and services.

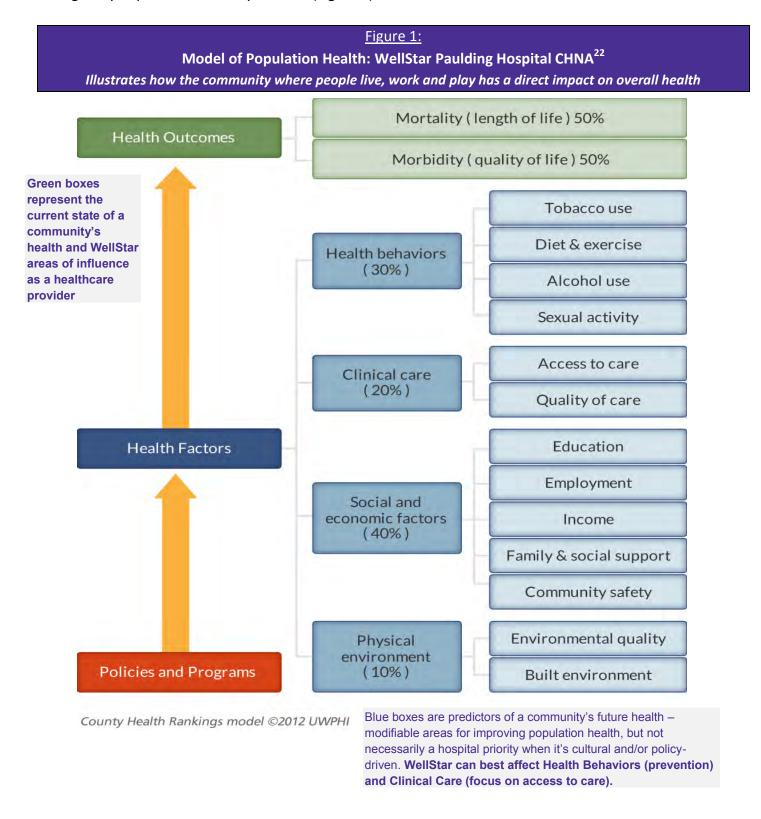
The MAPP strategic process for community assessments to identify where policy, systems and environmental changes are needed was funded by CDPH in the initial planning and development stages (fall of 2010). A multi-million, five-year CDC Community Transformation Grant²¹ was awarded to CDPH in September 2011 to help address the barriers and determinants to chronic disease prevention and improve community health with more robust assessments. Granting writing was a collaborative effort between CDPH, WellStar Health System and Cobb County.

_

²⁰"The differences in the incidence, prevalence, mortality and burden of disease and other adverse health conditions that exist in among specific population groups." National Institute of Health Working Group on Health Disparities, Draft Trans-NIH Strategic Research Plan on Health Disparities, Bethesda, MD: National Institute of Health, 2000.

²¹The CDC awarded \$103 million to 61 state and local government agencies, tribes and territories, and non-profit organizations in 36 states, along with nearly \$4 million to six national networks of community-based organizations. Awardees are engaging partners from multiple sectors, such as education, transportation, and business, as well as faith-based organizations to improve the health of their communities' approximately 120 million residents. Awardees also provide funding to community-based organizations to ensure broad participation in creating community change.

An evidence-based model for population health developed by the University of Wisconsin Population Health Institute provided WellStar Paulding Hospital with a baseline to assess factors, that when improved, can greatly impact a community's health (Figure 1).



²²This model of population health used by WellStar Paulding Hospital emphasizes the many factors that, if improved, can help make communities healthier. From the University of Wisconsin Population Health Institute, www.countyhealthrankings.org.

How WellStar Paulding Hospital counties (designated as its community served) rank in health outcomes and health factors as compared to other Georgia counties:

<u>Table 3:</u> County Health Outcomes and Factors (Rankings based on Georgia's 159 counties)		
Paulding		
Health Outcomes: ²³ How healthy is the county (Ranked based upon an equal weight of mortality and morbidity measures)	25/159	
Health Factors: ²⁴ What influences the health of a county (Factors: behavioural, clinical, social and economic, and environmental)	16/159	

Data Sources and Methods:

Community stakeholders contributed to the CHNA through various quantitative 25 and qualitative 26 research methods:

Quantitative or Secondary Data -Sources included: (not all-inclusive)

- 1. Georgia Department of Public Health, OASIS Online Analytical Statistical Information System
- 2. Centers for Disease Control and Prevention (CDC), National Vital Statistics System
- 3. Agency for Healthcare Research and Quality (AHRQ), U.S. Department of Health & Human Services
- 4. U. S. Census Bureau
- 5. U.S. Department of Health and Human Services
- 6. Kaiser Permanente Web-Based CHNA Platform
- 7. Catholic Health Association CHNA resources
- 8. County Health Rankings & Roadmaps, University of Wisconsin Population Health Institute
- 9. Healthy People 2020²⁷
- 10. Behavorial Risk Factor Surveillance System (BRFSS)
- 11. WellStar Health System WellStar Douglas Hospital's FY2012 utilization data to assess service area zip codes accounting for 90 percent of hospital admissions and visits and primary service areas

²⁴ Appendix: County Health Outcomes: Map of Georgia, page 51.
Complete Georgia 2013 Rankings available: http://www.countyhealthrankings.org/sites/default/files/states/CHR2013 GA.pdf

²³ Appendix: County Health Factor Rankings: Map of Georgia Outcomes, page 51.

²⁵Quantitative data is gathered in numerical form (statistics, percentages) for demographic and census data, risk factors and health incidences that can be generalized to a larger population.

²⁶Qualitative research is gathered first hand and asks broad questions and collects word data from participants. The researcher looks for themes and describes the information in themes and patterns exclusive to that set of participants in a manner that does not involve mathematical models.

²⁷Healthy People 2020 provides science-based, 10-year national objectives for improving the health of all Americans – www.healthypeople.gov.

Qualitative or Primary Data

Sources include:

- 1. Cobb County Focus Group Report.²⁸ 58 people participated in six focus group representing 14 zip codes. Demographics varied among the groups indicative of the zip codes represented. Two groups were conducted in Spanish and reflected low-income, low education attainment and medically underserved populations.
- MAPP Assessment Workgroups (with participating Cobb and Douglas MAPP partners and implementation team members) conducted four community assessments that helped develop the Cobb2020 Community Health Improvement Plan. This included the 2011 Field Test Local Public Health System Assessment by the National Public Health Performance Standards Program (NPHPSP)²⁹
- 3. Cobb and Douglas Key Informant Interview Reports.³⁰ Participants identified by Douglas MAPP and Cobb 2020's *Community Strengths and Themes Workgroup* to represent different sectors of the community who possessed above average knowledge of healthcare issues, healthcare system or the community.
- 4. Cobb MAPP Community Survey Report.³¹ 44-question telephone surveys of 1,244 adults ages 18-94 in Cobb and Douglas counties performed by the A.L. Burruss Institute for Public Service and Research, Kennesaw State University. A smaller sampling was conducted for Douglas MAPP.
- 5. Cobb County 2010 How Healthy Are We?³²
- 6. Cobb County MAPP Forces of Change Assessment Summary Report³³
- 7. Paulding County Key Informant³⁴ interviews* of five community stakeholders primarily focused on children's needs facilitated by Magnetic North, LLC

²⁸MAPP Cobb County Focus Group Report: http://cobb2020.com/images/mapp/MAPP%20Focus%20Groups%20Report%20Website%20Final%201.24.13.pdf

²⁹NPHPSP partner organizations include: Centers for Disease Control and Prevention (CDC); American Public Health Association, Association of State and Territorial Health Officials; National Association of State and Health Officials; National Association of Local Board of Health; National Network of Public Health Institutes; and the Public Health Foundation.

³⁰MAPP Cobb Key Informant Report, Spring 2012: http://cobb2020.com/images/mapp/Community Themes Strengths Assessment Report.pdf Douglas report available upon request.

³¹ Cobb MAPP Survey Report, 2012: http://cobb2020.com/images/mapp/Cobb MAPP Report FINAL.pdf

³²Cobb MAPP How Healthy Are We?, 2010: http://cobb2020.com/documents/The Cobb County Health Status Report.pdf

³³Cobb MAPP Forces of Change Assessment Summary, January 2012: http://cobb2020.com/images/mapp/Forces of Change Assessment Report.pdf

³⁴ Paulding Key Informants are included in the WellStar CHNA Collaborator List. Appendix, page 58.

*Substantial findings from Cobb and Douglas MAPP data were generalizable to Paulding County given geographical and demographic similarities. Data was presented and discussed with the Paulding County Health Department – Northwest Georgia Public Health representatives in meetings held January 2013. Public health officials were in general agreement as to the validity of the findings from Cobb and their applicability to the Paulding health districts.

Targeted Key Informant interviews, following a similar Cobb MAPP *Community Strengths & Themes* survey template, further validated the findings while adding valuable information on variations and gaps from the unique perspectives of key county stakeholders.

Information Gaps:

- Inaccessibility of reliable, consistent and current data caused some information gaps. Some statistics are not current indicators of the current health status and socio-economic state of the community since data was gathered before the 2007 recession.
- Conflicting numbers from myriad resources made it difficult to extrapolate reliable and timely statistics or the data descriptors did not include a broad population base. *For example:* Available county data regarding number of women getting a mammography screening was based on women age 65 or older on Medicare.
- What the community cited as a top issue or need (ex: transportation and economy status) sometimes conflicted with WellStar Paulding Hospital's ability to modify or improve upon the area of need.
- Paulding County's Key Informants were disproportionately focused on children's needs.

Emergent Themes from the Findings:

Themes centered on lack of care access, education, transportation, health disparities, and a robust willingness to partner to improve health issues in the community. They included:

- Optimism from the community about perceived health and quality of life though it was acknowledged this doesn't extend to those who are excluded from the benefits of the larger community
- 2. Inequitable health services (barriers to care access)³⁵ due to the disparate numbers of primary care physicians, unwillingness of providers to accept Medicare/Medicaid and TRICARE and lack or limited transportation, insurance or money

12

³⁵Access to Health Services Report, Cobb MAPP Steering Committee, March 5, 2013

- 3. Health disparities among people living in poverty, the uninsured and minority, young and linguistically isolated populations
- 4. Lack of access to healthcare³⁶ to at-risk populations due to an inadequate supply of low or no cost medical services (especially dealing with the care, treatment and interventions required to manage chronic disease and mental health) and insufficient information or knowledge of available health options
- 5. Disconnect of community perceptions and community statistics between leading causes of morbidity and mortality and top cited community issues
- 6. Importance of healthcare education focused on prevention especially among vulnerable populations with socioeconomic disparities
- 7. Alarming increases in obesity and related factors such as physical inactivity and poor nutrition
- 8. High tobacco use and its impact on chronic disease

With strategic, overarching goals of prevention and improved access to health services, ³⁷ the cost and accountability of meeting the mounting needs of the medically uninsured and underserved ³⁸ will be shared among stakeholders.

Figure 2:

Target areas of change: Basis of Implementation Strategy & Community Benefit Plan³⁹



³⁶ Paulding County Key Informant Interview Report. Appendix, page 53.

³⁷These goals are also Healthy People 2020's top two health indicators – high priority health issues representing significant threats to the public's health. Source: U.S. Department of Health & Human Services website: healthypeople.gov. Link to http://healthypeople.gov/2020/TopicsObjectives2020/pdfs/HP2020 brochure with LHI 508.pdf

³⁸U.S. Department of Health and Human Services Health Resources and Services Administration: *Medically underserved (people) who face economic, cultural or linguistic barriers to health care.* www.hrsa.gov/shortage.

³⁹Based upon the Cobb2020 findings for its Community Improvement Plan, 2012.

Prevention/Healthy Lifestyles:

Preventive care helps reduce the risk factors for approximately half of morbidity and mortality. 40

- 1. Primary prevention— Avoids health issues by behavior and lifestyle modifications⁴¹
- 2. Secondary prevention Provides education and resources for disease management / control
- 3. Tertiary prevention— Manages complications to avoid unnecessary healthcare

Access to Care (through a seamless continuum of care):

- 1. Connects vulnerable populations to care by building community capacity to serve and cooperate to achieve a synergistic, cost-efficient model of care
- 2. Reduces health disparities through improved access to primary care physicians and other specialty medical services to vulnerable populations
- 3. Educates the community about available health resources and facilities to serve the medically uninsured and underserved

Conclusion:

WellStar Paulding Hospital's CHNA laid the groundwork to:

- Achieve a high level of success at population health management by identifying pressing health needs that have the most influence on improving health outcomes and lowering healthcare costs.
- Transform the care delivery model by building collaborative coalitions to help navigate and deliver care to best serve the needs and improve the health of the community, especially its vulnerable populations.

A prevention and access to care focus leans on the local public health system and community stakeholders for expertise and multiplication of efforts. It also aligns with and supports the Affordable Care Act strategy, its National Prevention Strategy⁴² and the National Quality Strategy Framework.

#

⁴⁰ Despite spending more than twice what most other industrialized nations spend on health care, the U.S. ranks 24th out of 30 such nations in terms of life expectancy. A major reason for this startling fact is that only 3 percent of our healthcare dollars is spent on preventing diseases (as opposed to treating them), when 75 percent of our healthcare costs are related to preventable conditions.

⁴¹The World Health Organization estimates that 80 percent of all heart disease, stroke, and type 2 diabetes, as well as more than 40 percent of cancer, would be prevented if Americans would stop using tobacco, eat healthy and exercise. From the Harvard School of Public Health slide on the cost of non-communicable diseases.

⁴² http://www.surgeongeneral.gov/initiatives/prevention/strategy/

Introduction 2

Data and thematic analysis from the Community Healthcare Needs Assessment (CHNA) report revealed a mounting responsibility and opportunity to proactively meet healthcare needs, improve the overall health of the community and offset government expense of caring for the uninsured and underserved in the community.

WellStar Paulding Hospital leadership and community collaborators worked to uncover the barriers to care and to assess the community health status and needs with the goal of coordinating its efforts for evidence-based practices and outcomes for the medically uninsured and underserved.

This written report is foundational to redesigning how preventive healthcare is delivered and accessed in the WellStar Paulding Hospital community for this population. The hospital's role is integral to leveraging its broad reach and history in the community and working with and supporting the efforts of the local public health system.

With healthcare providers working at the height of their licensure within a new community benefit model of coordinated and accessible care, achieving better health outcomes at lower costs to vulnerable populations is attainable.

Community benefit activities must have accountable oversight and integrate into the hospital's overall strategic planning process. WellStar Health System's senior management team, WellStar Paulding Hospital's President Mark Haney, Board of Trustees, the Paulding County Hospital Authority, WellStar Paulding Regional Health Board and Foundation Boards continually evaluate the community's emerging needs to improve accessibility and quality delivery of healthcare, education and services.

Community Served 3

Community Defined, Determined and Described:

WellStar Paulding Hospital determined the definition and scope of its community served in two ways:

- 1) Assessing the zip codes of community members with hospital admissions / visits in 2012.

 This determination is data-driven rather than a geographically-driven. Compiling service statistics provides an unequivocally accurate snapshot of the community served.
- 2) Assessing the zip codes within the hospital's pre-determined market determined by the geographic area served by the hospital, known as WellStar Paulding Hospital's primary service area.

*WellStar Paulding Hospital's primary and secondary service areas (see Table 4) are not exclusive of "pockets of poverty" - low-income and medically underserved populations. If so, it would be contrary to WellStar Health System's mission to create and deliver high quality hospital, physician and other healthcare related services that improve the health and well-being of the individuals and communities we serve. This includes uninsured and medically underserved populations.

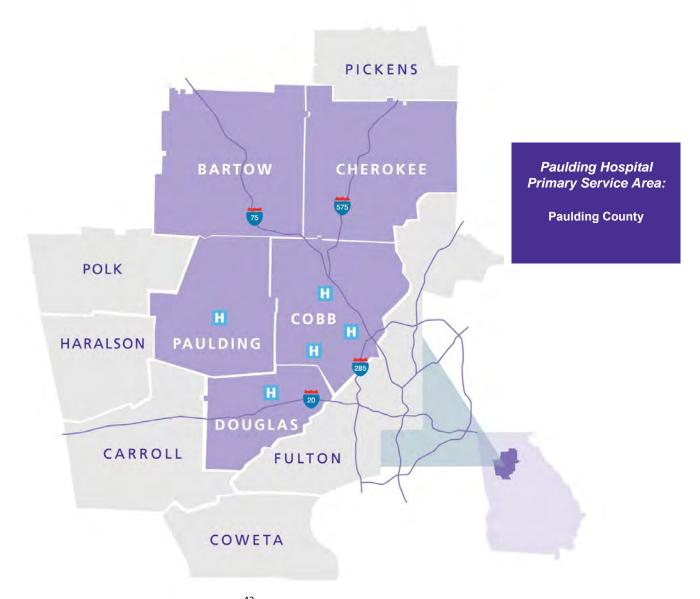
More than 10 percent of all healthcare provided by WellStar Health System in fiscal year 2012 was to the medically uninsured providing nearly \$100 million in charity care. More than \$5 million of this care was delivered at WellStar Paulding Hospital.

The target populations assessed include both vulnerable populations and the top chronic disease needs of the community. Methods to uncover the health needs of WellStar Paulding Hospital's targeted populations included secondary data gathering and well-informed input from multi-sectorial representatives of the community serving these people groups.

As expected, most community members came from zip codes within the hospital's pre-determined market determined by geographic proximity. WellStar Paulding Hospital primarily serves the geographic area comprising Paulding County, its primary service area. (*The area is represented by zip codes and includes cities outlined below in Table 4.*) Surrounding counties inside and outside other designated WellStar hospital service areas also utilize WellStar Paulding Hospital's services (known as the secondary service area).

Last year, WellStar Paulding Hospital delivered care during 77,712 inpatient admissions and outpatient visits. Out of the grand total, 70,689 represented 90 percent of all admissions and visits from 10 zip codes.

Map 1: Primary Services Area – County Map



As part of an integrated health system,⁴³ WellStar Paulding Hospital's overlap with other WellStar hospitals is common (see Map 2). This cross-over's impact is not easily determined by a county by county analysis, but all are included within a health system-wide community benefit program (see Map 3).

 $^{^{43}} See \ Well Star's \ 2012 \ Community \ Benefit \ Report: \ \underline{http://wellstar.org/about-us/documents/wellstar-community-benefits-report.pdf}$

Map 2: WellStar Paulding Hospital Service Area Overlap

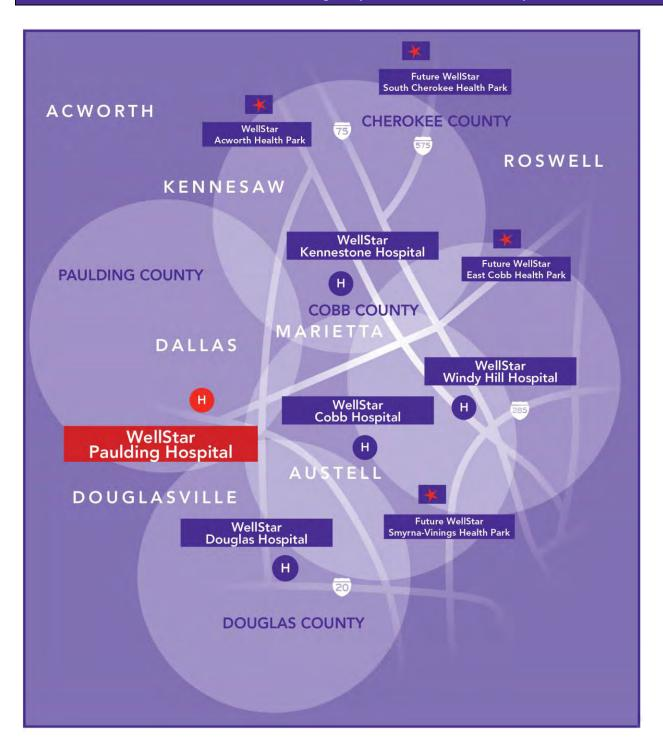
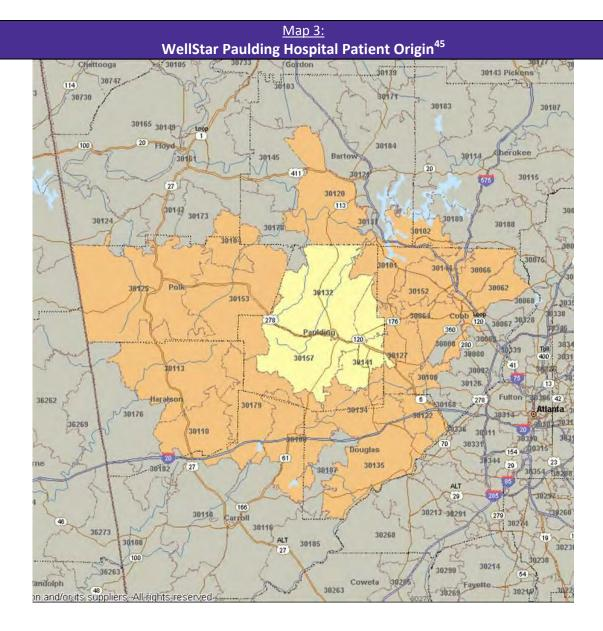


Table 4: WellStar Paulding Hospital Primary Service Area44						
COUNTY	CITY	adding Hospital I			2012	2017
Paulding	Dallas		30132	-	33,538	38,977
			30157		48,732	55,837
	Hiram		30141		23,170	26,452
	WellStar I	Paulding Hospital S		ervice Area		20) 132
COUNTY	CITY	ZIP CODE	2012			2017
Bartow	Cartersville	30120	38,863			42,004
Carroll	Temple	30179	17,817			20,226
	Villa Rica	30180	36,570			42,368
Cherokee	Acworth	30102	37,629			39,542
Cobb	Acworth	30101	58,499			65,453
	Austell	30106	21,375			22,589
	Kennesaw	30144	52,556			55,797
		30152	42,975			47,722
	Marietta	30060	34,082			33,431
		30062	62,333			63,811
		30064	45,384			47,268
		30066	55,048			57,286
	Powder Springs	30127	62,055			67,500
Douglas	Douglasville	30134	44,084			48,341
		30135	64,564			72,389
	Lithia Springs	30122	24,210			26,482
Haralson	Bremen	30110	12,924			13,555
	Buchanan	30113	6,690			6,986
Polk	Aragon	30104	4,616			4,828
	Cedartown	30125	24,320			24,838
	Rockmart	30153	18,960			20,720

⁴⁴ Internal WellStar Health System data, April 2013.



Total population:

The total population for Paulding County in 2012 was 151,046⁴⁶ with a projected 2017 population of 174,782. According to the 2010 Census, Paulding County experienced the largest population boom with a 74.25 percent increase from the 2000 Census.

⁴⁵Source: Internal WellStar Health System data, April 25, 2013.

⁴⁶U.S. Census Bureau Quickfacts. Updated March 2013 & 2010 Census 2006-2010, American Community Survey 5-Year Estimates. Source: Kaiser Permanente's CHNA Data Platform, March 2013. Unless noted, other statistics come from same source, but are based on a three county population total of 971,612 not current 2012 estimated population.

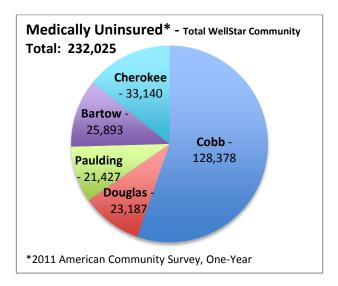
WellStar Paulding Hospital Targeted Vulnerable Populations:

These population groups include those identified by Key Informants as groups affected by health disparities. *Designates the targeted population as also a priority population of the Agency for Healthcare Research and Quality. 47

Impoverished

 <u>Uninsured</u> - 18 percent of the people residing in Paulding County under the age of 65 are uninsured which is well above the national benchmark of 11 percent and within close range of Georgia at 22 percent.⁴⁸

Low-income populations generally are uninsured and have less access to primary care and therefore a lack of access to broader healthcare services including specialty care and outpatient procedures. Even among individuals with private insurance coverage, those with low incomes were less likely to have regular healthcare providers and less likely to access preventive care.



• <u>Underserved</u> – The medically underserved are people that face multiple barriers to primary care including lack of insurance and associated financial difficulties, language and culture, transportation as well as lack of access to physicians willing to treat them. ⁴⁹ Access to care issues due to being uninsured or stemming from barriers such as language, legal status or lack of education about available resources were frequently cited in Key Informant interviews. Paulding County ratio of population to primary access is the highest in the WellStar Health System service area at 7,933:1.

Another measure of an underserved community is the percentage of population ages five and older who speak a language other than English at home or speak English less than "very well." This is not a dominant issue in Paulding County ranks below state and national averages at 1.88 percent.

⁴⁷See <u>www.ahrq.gov</u>

⁴⁸Data from *County Health Rankings*.www.countyhealthrankings.org. April 2013.

⁴⁹National Association of Community Health Centers, The Robert Graham Center, and Capital Link." *Access Denied:* A Look at America's Medically Underserved. August 2007. www.nachc.com/research-reports.cfm.

*Low-income – This indicator is relevant because poverty creates barriers to access including health services, healthy food and other necessities that contribute to poor health status.

Measured by <u>living below 200 percent of the Federal Poverty Level (FPL)</u> – thresholds set based on size and age of family members: In Paulding County, 24.22 percent of people are living under 200 percent of the FPL.⁵⁰

Poverty is directly correlated to poorer health outcomes. According to a Cobb2020 report, children and adults with incomes at or below the poverty line often face issues including inadequate nutrition, substandard housing, environmental hazards, unhealthy lifestyles, and decreased access to and use of healthcare services.

Children*

School-aged children under 18 make up 26.97 percent of total four-county population ranking higher than state and national percentages.⁵¹ This is a notable opportunity area to impact the population with health education and prevention.

County Health Ranking cites 16 percent as the number of Paulding County children living in poverty.⁵² This is another notable indicator of the need for better education and access to care.

➤ Women:*

Key influencers: Women make approximately 80 percent of the healthcare decision for their families and utilize most health services due to reproductive health accounting for 60 percent of all expenses incurred at doctors' offices in 2004.⁵³

Breast cancer prevalence in Paulding County (118.60 per 100,000 population)⁵⁴ closely reflects state and national levels.

Overweight/Obese:

26 percent of the population in Paulding County ages 18 and under self-reports a Body Mass Index (BMI) of more than 30 signifying obesity. A higher number of adults – 36.29 percent - report being overweight (BMI between 25-30).

Smokers:

Tobacco use in adults is high in Paulding County at 20 percent. This is a notable and measureable area of opportunity especially via smoking cessation programs in primary care offices, the community and

⁵⁰ U.S. Census Bureau, 2006-2010 American Community Survey, 5 Year Estimates.

⁵¹County Health Rankings, April 2013 - Census Bureau's Population Estimates Program

⁵²Percentage living below 100 percent Federal Poverty Level.

⁵³ United States Department of Labor, General Facts on Women and Job-Based Health, http://www.dol.gov/ebsa/newsroom/fshlth5.html

⁵⁴County Health Rankings. Source: The Centers for Disease Control and Prevention and the National Cancer Institute, State Cancer Profiles, 2005-2009.

schools. Smoking is a leading contributor to cancer, especially lung cancer, the leading cause of cancer mortality in Paulding County.

Also, tobacco use is a contributing factor to the high incidence of vascular/heart disease, the leading cause of death in all counties served by WellStar Health System (see Table 5). 16 percent of the deaths in Georgia (from 2003-2007) among adults age 35 and older from 2003-2007 were attributed to smoking with deaths resulting from cardiovascular disease (30 percent), respiratory diseases (27 percent) and cancer (43 percent.)⁵⁵

Under-educated:

The county has a 76 percent on-time graduation rate⁵⁶ which is below the 82.4 percent Healthy People 2020 Target⁵⁷ and above the state of Georgia and national rate of 67.80 and 75.50 respectively.

A glaring health disparity is associated with low education attainment. The years of schooling a person has is linked with health knowledge and behaviors, employment and income, and social and psychological factors. Individuals with higher education are likely to have a longer life span, to have better health outcomes and to practice healthy behaviors.

Physically Inactive:

23.80 percent of people in Paulding County are physically inactive. When physical environments factors are reviewed by County Health Rankings, access to recreational facilities is lacking and falls below the national benchmark of 16 with 11.2 facilities per 100,000 population.⁵⁸

Unhealthy Diet/Lack of Nutrition:

74.60 percent of Paulding County residents over 18 years of age surveyed reported eating less than five servings of fruits and vegetables per day surpassing state and national averages by almost 10 percent.

➤ Chronic disease population:⁵⁹ *Reflects leading causes of death in the community served

More than one in four Americans have multiple (two or more) concurrent chronic conditions (MCC),⁶⁰ including, for example, arthritis, asthma, chronic respiratory conditions, diabetes, heart disease, human

⁵⁵From Georgia Department of Public Health, 2012 Georgia Tobacco-related Cancers Report. Source: http://health.state.ga.us/pdfs/epi/Tobacco-Related%20Cancer%20Report 111612.pdf.

⁵⁶ The University of Wisconsin, Population Health Institute, County Health Rankings, 2012 and the U.S. Department of Education, National Center for Education Statistics, Common Core of Data, Public School Universe Survey Data, 2005-6, 2006-7 and 2007-8.

⁵⁷Healthy People 2020 benchmarks established by the U.S. Department of Health & Human Services.

⁵⁸Data Source: County Business Patterns provides data on the total number of establishments, mid-March employment, first quarter and annual payroll, and number of establishments by nine employment-size classes by detailed industry for all counties in the United States and the District of Columbia.

⁵⁹Chronic illnesses are "conditions that last a year or more and require ongoing medical attention and/or limit activities of daily living." Warshaw G. *Introduction: advances and challenges in care of older people with chronic illness*. Generation 2006; 30(3):5-10.

immunodeficiency virus infection, and hypertension. In addition to comprising physical medical conditions, chronic conditions also include problems such as substance use and addiction disorders, mental illnesses, dementia, and other cognitive impairment disorders.

- *Heart disease: Heart disease is the overall leading cause of death in the community served. Paulding County surpasses the national and state percentages of heart disease prevalence at 5.12 percent.⁶¹ Health behaviors such as smoking, obesity, physical inactivity and poor nutrition are contributing factors to heart disease.
- *Cancer: Lung cancer is second leading cause of cancer death in the primary service area. Lung cancer incidence is high in Paulding with the age-adjusted incidence rate at 93.90 per 100,000 population. Cancer (all types) mortality in Paulding County is above the Healthy People 2020 target (< =160.6) and current Georgia and United States levels at 191.50 per 100,000 population. The age-adjusted incidence of colon cancer in Paulding County is above the Healthy People 2020 benchmark (<38.6) and above the state statistic at 53 cases per 100,000 population. Prostate cancer incidence ranks lower than in other WellStar Health System counties served.
- *Stroke: Stroke (cerebrovascular disease) is the fourth leading cause of death in the community served (see Table 5) and a byproduct of unmanaged hypertension which can be related to physical inactivity and obesity. The age-adjusted death rate from stroke per 100,000 population⁶² in Paulding is 44.8, above the Healthy People 2020 benchmark (<33.8).
- **Diabetes:** The percentage of adults age 20 and older with a diabetes diagnosis is 10.9 percent in Paulding County. ⁶³ The statistics don't take into accounting the daunting number of undiagnosed diabetes (7 million) and people with prediabetes (79 million) in the United States, ⁶⁴ specifically type 2, in obese children and adults, a prevalent health factors in the community served.

As diabetes is a cardiovascular disease, it increases the risk of death from heart disease or stroke two to four times higher than in people without the chronic disease.

⁶⁰As the number of chronic condition in an individual increases the risks of the following outcomes also increase: mortality, poor functional status, unnecessary hospitalizations, adverse drug events, duplicative tests, and conflicting medical advice. The resource implications for addressing MCC are immense: 66 percent of total health care spending is directed toward care for the approximately 27 percent of Americans with MCC and is a key factor in the overall growth in spending on American's healthcare. *Citation:* U.S. Department of Health and Human Services. *Multiple Chronic Conditions-A Strategic Framework: Optimum Health and Quality of Life for Individuals with Multiple Chronic Conditions.* Washington, DC. December 2010.

⁶¹ People over the age 18 who have been told they have angina or heart disease.

⁶² Source: OASIS, Centers for Disease Control and Prevention, National Center for Health Statistics, Underlying Causes of Death, 2006-2010. Accessed through CDC WONDER.

⁶³ County Health Rankings Data Source: The National Diabetes Surveillance System provides county-level estimates of obesity, physical inactivity, and diabetes using three years of data from CDC's Behavioral Risk Factor Surveillance System (BRFSS) and data from the U.S. Census Bureau's Population Estimates Program.

⁶⁴2011 National Diabetes Fact Sheet uses both *fasting glucose and A1C levels* to *derive estimates for undiagnosed diabetes and pre-diabetes*. From the American Diabetes Association website: http://www.diabetes.org/diabetes-basics/diabetes-statistics/.

	<u>Table 5:</u> Top Five Leading Causes of Death ⁶⁵				
	Paulding				
1	Heart Disease				
2	Lung Cancer				
3	Chronic Obstructive Pulmonary Disease				
4	Stroke				
5	Mental and Behavioral Disorders				

<u>Table 6:</u> Community-Specific Demographics				
	Paulding	Georgia	U.S.	
Years of Potential Life Lost (YPLL) ⁶⁶ - Premature Death	7,465	8,050	7,131	
Total population *2012 estimates from the US Census Bureau	151,046	9,919,945	303,956,271	
Female	50.99%	51.14%	50.85%	
Median age	33.90	35	26.90	
Age 65 or older	6.71%	10.26%	12.75%	
Linguistically isolated population: Language other than English spoken at home	1.88%	5.87%	8.70%	
Georgia School District rankings ⁶⁷ Interesting disparity between county and city school rankings	Paulding County: #78/164	n/a	n/a	

Unless noted, county-specific data sourced from the Kaiser Permanente CHNA Data Platform, April 2013.

⁶⁵ Georgia Department of Public Health statistics, *Ranked Causes and State/County Comparisons, Age-Adjusted Death Rate, Last 5 Year Aggregate*(National Center for Health Statistics), OASIS, CHNA Dashboard.

⁶⁶YPLL before age 75 per 100,000 for all causes of death age adjusted to the 2000 standards. This measure provides a unique look at health status of a community. Centers for Disease Control and Prevention, National Vital Statistics System, 2008-2010 (as reported in the 2012 County Health Rankings).

⁶⁷Source: National Center for Education Statistics, U.S. Dept. of Education and Georgia Department of Education.

Internal:

Allen M. Hoffman, MD, Executive Director, WellStar Community HealthCare, spearheaded WellStar Health System's Community Health Needs Assessment (CHNA) process commencing in the fall of 2010. Using the aforementioned MAPP process and other primary and secondary data gathering methods to meet assessment requirements, Dr. Hoffman was a catalyst for engaging the local public health systems and recruiting community health stakeholders from all five counties for the five non-profit, community-based hospitals in the WellStar Health System service area.⁶⁸

Dr. Hoffman served in multiple capacities including Cobb MAPP Steering Committee member representing WellStar Health System hospitals and as a Cobb2020 advisory group member providing assessment oversight and team member in assessment workgroups. He also procured and managed third-party consultants to help generate a wider base of community input and was assisted in the strategic planning process by Caroline Aultman, Executive Director of Strategic Planning, WellStar Health System. Dr. Hoffman reports to Robert Jansen, MD, Senior Vice President, WellStar Medical Group President and Chief Administrative Medical Officer.

The WellStar Health System CHNA Steering Committee, representing WellStar Paulding Hospital, met from December 2012 to June 2013 to provide assessment input and oversight. Committee members included Kim Menefee, Senior Vice President, Public and Governmental Affairs; Dr. Hoffman; Jimmy Swartz, Vice President, Accounting; Ebenezer Erzuah, Director of Reimbursement; and David Englett, Reimbursement Project Manager.

External:

Input from numerous people representing the broad interests of the five-county WellStar Health System community and who have a robust knowledge base concerning healthcare needs and disparities were sought to provide:

- Expertise in local and state public health
- Resources- current data and relevant information regarding community health needs
- Advocacy and leadership for the targeted, vulnerable populations medically underserved, low income, chronic disease, and minority groups

⁶⁸ See WellStar Health System's website for a list of hospitals and other locations: http://www.wellstar.org/locations/pages/default.aspx

These community-based representatives from organizations and public health / government agencies, community representatives of high need populations and third party consultants represented a wide array of sectors including:

Local and state health departments Health care systems / hospitals

Children's health Health providers

Community-based coalitions

Behavioral health

Parks and recreation departments

Senior services State public health Fire, Police, Corrections

Schools

Managed Care organizations

National health agency

Employers

Community health centers

Pharmaceuticals
Minority organizations

Education

Faith-based organizations

Transit services

Economic Development

Mass Transit Civic Groups Elected Officials

Cobb2020:

Originating from Cobb & Douglas Public Health's MAPP strategic process, Cobb2020 was funded by a five-year federal Community Transformation Grant⁶⁹ to help transform the health of the community with a focus on chronic disease. In addition to Cobb2020's sphere of influence on the health needs assessment process led by Jay Dillon, Director of Communications for Cobb County School District and Jack Kennedy, MD, MBA,⁷⁰ District Health Director, Cobb & Douglas Public Health, additional collaborators conjoined multiple layers of public health data and shared expertise, experience and input regarding health needs and community benefits programming. They also developed questions for MAPP focus groups, Key Informant interviews, surveys, and, along with a sampling of Cobb2020 partner representatives, hosted four local public health system days.

Paulding County:

In January 2013, representatives of the Paulding County Health Department – Northwest Georgia Public Health were presented key Cobb2020 MAPP findings in which they concurred aligned with the health needs of their counties. Public health officials provided a list of well-informed key stakeholders in order to supplement data with county-specific Key Informant interviews. Key informants included representatives from the county senior center, transit services, school district, juvenile court, and children's health.

Public Health debriefings on the findings were held in April 2013 with Paulding County Health Department representatives, Northwest Georgia Public Health Director C. Wade Sellers, MD, MPH; and Paulding County Nurse Manager Teresa Knight, RN, PHNS.

⁶⁹Appendix: CDC Community Transformation Grant Awards – map of recipients, page 57.

⁷⁰ Dr. Kennedy, as District Health Director 3-1, Cobb & Douglas Public Health, has been a driving force behind the MAPP process for purposes of Cobb/Douglas accreditation from the independent accrediting body, Public Health Accreditation Board (PHAB).See http://www.cdc.gov/stltpublichealth/accreditation/. The ACA and PHAB are aligned in their goals and outcomes to engage community stakeholders to perform a community health assessment, identify priority health issues and develop a community health improvement plan/implementation strategy for community benefit.

To reference CNHA collaborators, their names, titles, represented organizations or agencies, capacities served and a description of expertise/focus, see Appendix – page 58.⁷¹

Areas of collaboration:

MAPP partners/steering committee and implementation team members:

Influential health and community leaders within Cobb and Douglas County served as partners/steering committee members and on the *Access to Health Services* implementation team for Cobb2020's MAPP strategic process. They represented different sectors of the Douglas community including public health, healthcare providers, community clinics, higher education, transportation, employers, faith-based and non-profits organizations, and government.

- Paulding Key Informants (KIs):
 - Key Informants from Paulding County were identified by representatives from the county health department. The survey instrument was a slightly modified version of the one developed and validated in Cobb County.⁷²
- Cobb2020 Advisors/Steering Committee:
 - Organization and individual partners/key leaders from many parts of the community on a state, regional and local level who contributed resources and time to the Cobb MAPP process.
- *Community Strengths and Themes Workshop* participants' (one of the four community assessments conducts by MAPP) work resulted in the Cobb2020 focus group report.
- Cobb and Douglas MAPP Implementation Teams Healthy Lifestyles & Access to Health Services
 formed in the summer 2012 worked to improve access to quality services for the medically
 underserved population in Cobb and Douglas counties.
- **Cobb MAPP Survey Committee Members**-Developed the 44-question telephone survey conducted by Kennesaw State University's A.L. Burruss Institute for Public Service and Research polling 1,244 adults ages 18-94.
- Community Transformation Grant (CTG) Leadership Team gave oversight to the grant awarded from the Centers for Disease Control and Prevention (CDC) in October 2011 to Cobb & Douglas Public Health in support of community level efforts to reduce chronic disease such as heart disease,

⁷¹ Appendix: List of WellStar CHNA Collaborators, page 58.

⁷²Appendix: Key Informant Report from Paulding County, page 53.

cancer, stroke, and diabetes. The CTG promotes healthy lifestyles especially to population groups experiencing the greatest burden of chronic disease, to improve health, reduce health disparities and control healthcare spending.

- The Forces of Change Assessment Day (Sept. 30, 2011) and Local Public Health Systems
 Assessment Day (Oct. 4, 2011) community participants. Attendee rosters are included in the appendix.⁷³
- WellStar Health System Advisors Senior leadership representing WellStar's five non-profit, community-based hospitals.

⁷³Appendix, page 72.

30

WellStar Paulding Hospital's more than two-year process for gathering information involved integrating multiple sources of data from national and state web-based data platforms with multiple primary data gathering methods.

As a partner in the strategic planning process utilized by Cobb & Douglas Public Health (CDPH), Mobilizing for Action through Planning and Partners (MAPP),⁷⁴ the hospital leveraged the findings from community health needs assessments conducted in 2012. A substantial part of Cobb MAPP findings were agreed to be generalizable following a CDPH presentation in January 2013 to representatives of the District and County Public Health Departments for Paulding County.

WellStar Paulding Hospital expanded its reach by using a slightly modified version of an interview instrument developed and validated in Cobb and Douglas counties for its Key Informant interviews. The representatives agreed to identify well-informed key stakeholders for interviews by a third-party consultant.

In April 2013, the Key Informant report reviewed and confirmed to be an accurate snapshot of the health, quality of life, barriers to health, primary conditions of concern, disparately affected populations, and key actions, policies and funding priorities for Paulding County.

Table 7: Description of WellStar Health System CHNA Data Sources and Dates					
Source	Data Description	Date(s) Accessed or Conducted			
Secondary Data					
Georgia Department of Public Health	OASIS – Online Analytical Statistical Information System – tool for public health and public policy data analysis http://oasis.state.ga.us/oasis/	2012-2013			
Centers for Disease Control and Prevention (CDC)	National Vital Statistics System	2011-2013			
Agency for HealthCare Research and Quality (ADRQ) – U.S. Department of Health and Human Services	Identifies preventive service and interventions <u>www.ahrq.qov</u> Quality indicators: www.qualityindicators.ahrq.gov/pqi_overview.htm	2011-2013			
WellStar Health System	Hospital utilization data for the community served	March 29, 2013			

⁷⁴MAPP is designed to improve public health and a method to help communities prioritize public health issues, identify resources for addressing them, and take action. The MAPP tool was created in 2001 by a workgroup of local public health practitioners and several national partners including the National Association of County and City Health Officials (NACCHO) and the Centers for Disease Control and Prevention (CDC). Since its creation, over 700 local health departments have implemented the MAPP process and over 300 have successfully shown

improvements in community health as a result of their initiatives.

Source	Data Description	Date(s) Accessed	
		or Conducted	
U.S. Department of Health and Human Services	Community Health Status Indication Report	2011-2013	
Healthy People 2020	Healthy People 2020 provides national benchmarks for health indicators www.healthypeople.gov	2011-2013	
Behavioral Risk Factor Surveillance System (BRFSS)	Data on health risk behaviors, preventive health practices and health care access www.cdc.gov/BRFSS	2011-2013	
National Health and Nutrition Examination Survey	Assessment of the health and nutritional status of adults and children www.cdc.gov/nchs/nhanes.htm	2013	
Kaiser Permanente Web-Based CHNA Platform	A web-based resource to facilitate community health needs assessments and foster community collaboration. www.chna.org/kp	2013	
County Health Rankings & Roadmaps, University of Wisconsin Population Health Institute	The County Health Rankings & Roadmaps program is a collaboration between the Robert Wood Johnson Foundation and the University of Wisconsin Population Health Institute. The web-based data provided rankings of counties in the community served.	2013	
Catholic Health Association	Assessing and Addressing Community Health Needs – discussion draft document outlining the CHNA process	March 2011	
Primary Data			
Cobb/Douglas MAPP Assessments	Results of four assessments facilitated by Cobb2020: Examined: Community Strengths and Themes Forces of Change Community Health Status Local Public Health System	2012	
Cobb MAPP Focus Groups	58 people participated in six focus group representing 14 zip codes. Demographics varied among the groups indicative of the zip codes represented. Two groups were conducted in Spanish and reflected low-income, low education attainment and medically underserved populations. Conducted by the Cobb and Douglas Public Health Department and Cobb MAPP. Facilitated by Kennesaw State University Associate Professors Drs. Anne Hicks-Coolick and Janice Long. Rosana Farias Ayala, KSU Spanish lecturer, served as translator and data transcribe for two of the groups with a high Spanish-speaking population.	June 21, 2012 – Sept. 13, 2012 Report published: October 2012	
Cobb Key Informant Interviews	20 participants were identified by Cobb 2020's <i>Community</i> Strengths and Themes Workgroup to represent different sectors of the Cobb community who are well-informed regarding healthcare issues, the healthcare system or the community.	2012	
MAPP Community Survey – Cobb (Douglas MAPP conducted a Key Informant online survey)	44-question telephone surveys of 1,244 adults ages 18-94 performed by the A.L. Burruss Institute for Public Service and Research, Kennesaw State University revealed: 16.9 percent No Health Insurance 26 percent High Blood Pressure 11.8 percent Smoking	Nov. 21, 2011 – Jan. 19, 2012	

Caures	 32.9 percent High Cholesterol 19.1 percent No Exercise 36 percent Overweight 22.3 percent Obese 26.7 Average BMI Health Disparities 	Data(a) Assessed
Source	Data Description	Date(s) Accessed or Conducted
Cobb & Douglas Public Health: Cobb County Health Policy Scan Report	Report addressing:	August 16, 2012
WellStar Health System	WellStar Paulding Hospital's FY2012 utilization data to assess service area zip codes accounting for 90 percent of hospital admissions and visits and maps	March 2013
Paulding County Key Informant interviews	Five community stakeholder interviews identified by local public health officials led by Ron Chapman, Principal, Magnetic North, LLC, a third-party consultant	March 2013

Description of Analytical Processes Applied to Identify Community Health Needs

1. MAPP strategic process using the "Action Cycle"- designed to plan, implement and evaluate for sustainable health improvement.

As a community-wide health improvement process, WellStar Paulding Hospital's involvement in Cobb2020's MAPP process demonstrated community collaboration and accomplishes the following:

- Includes a comprehensive assessment phase that identifies local public health strengths, challenges, and unmet healthcare needs;
- Emphasizes primary prevention;
- Strengthens partnerships among healthcare providers, public health professionals, and other stakeholders;
- Mobilizes community members to identify and act on strategic health issues; and
- Institutionalizes a collaborative approach to planning, implementing, and evaluating community health improvement strategies.⁷⁵

MAPP workgroups, focus groups, survey, Key Informant interviews, and implementation teams identified strategic issues in the community served via four assessments portrayed in the MAPP "Action Cycle" (Figure 3).

⁷⁵National Association of County & City Health Officials (NAACHO) Fact Sheet, July 2010: *MAPP and Non-Profit Hospitals: Leveraging Community Benefit for Community Health Improvement*.

Figure 3: MAPP "Action Cycle" / Assessments

Your Community Roadmap to Health



From the MAPP strategic process using the four assessments, the following key issues and themes were revealed:

<u>Table 8:</u> **MAPP Assessment and Emergent Themes**

Assessment Focus Areas	Key issues to uncover	Emergent Themes
Community Themes and Strengths ⁷⁶	What is important to the community?	Community needs to be educated and informed about health issues.
(Prevalent health issues)	How is quality of life perceived in the community?	Education and transportation were identified as a top needs.
	 What assets exist that can be used to improve community health? 	Existing collaborative organizations and community cooperation were cited as a plus to improving care.
Local Public Health system ⁷⁷ (Availability of health services)	 What are the components, activities, competencies, and capacities of the local public health system? 	Community needs affordable and accessible access to healthcare and services. (Paulding County Key Informants noted gaps in pediatric and specialty services and the need for more no

⁷⁶ Appendix: Top Communities Issues graph: page 50.

⁷⁷Appendix: Local Public Health System Assessment (LPHSA) chart: page 77.

	 How are the essential services being provided to the community? 	or low cost medical options.) Clinics are not located in many areas and are overcrowded.	
		Most, if not all, of the health disparities cited by WellStar community stakeholders were attributed to low income, low educational attainment, lack of care access and education, and being medically underserved and uninsured. Unhealthy behaviors lead to unfavorable health outcomes, which greatly affect morbidity and mortality rates ⁷⁸ among these populations.	
Community Health Status (Health issues important to the community)	 How healthy is the community? What does the health status of the community look like? 	Community has barriers to seeking healthcare due to lack of information, insurance/finances and education. Chronic disease is prevalent due to unhealthy lifestyles and limited access to care.	
Forces of Change ⁷⁹ (Things that affect the context in which the community and its public health system operate)	 What is occurring or might occur that affects the health of the community or the local public health system? What specific threats or opportunities are generated by these occurrences? 	Forces that affect the local public health system: Health inequity Transient population High-risk behaviors Lack of access to quality care and education Technology infrastructure for healthcare Unstable economy Public policies Aging population	

2. Thematic analysis: Conducted by categorizing qualitative data to discover patterns and emergent themes (frequently mentioned topics, issues or needs). The results, coupled with statistical data, helped inform community needs and, along with quantitative data revealed health disparities. (Health disparities were assessed by socioeconomic status, geography, language barriers from ethnicity, access to care, and age.)

This analytical process was used to assimilate primary data gathered via key informant interviews, community surveys and focus groups upon review of the notes, survey results or recorded transcripts. Through Kaiser Permanente's CHNA Data Platform, *County Health Rankings* and other national and Georgia-specific web-based tools, robust secondary data provided statistical evidence to primary data thematic analysis.

3. Establishment of baseline data points:

- Core health indicators (see below)
- Health drivers (uninsured, low education attainment and living in poverty)

34

⁷⁸Many of these indicators reflect the Healthy People 2020 Leading Health Indicators which represent significant threats to the public's health. For a more exhaustive list of indicators to gather additional community statistics, see Appendix, page 75.

⁷⁹ Appendix: Forces that impact community health: page78.

Model of population health to identify prioritized community health needs

This enabled assessors to compare the prevalence of chronic disease to selected indicators (ex: physically inactive people in Paulding County) with health outcomes (ex: high rates of obesity and premature death in Paulding County) to identify health needs.

Using an evidence-based population health model⁸⁰ helped WellStar Paulding Hospital assign assessed community needs to health factors and outcomes that, when addressed in an implementation strategy, will improve the community's health outcomes⁸¹ summarized by morbidity (quality of life) and mortality (length of life/measured by premature death).

4. Strategy Grid data processing tool for assessing the local public health system was used by Cobb2020 collaborators. This method facilitates refocusing efforts by shifting emphasis toward addressing problems yielding maximum results with limited resources. This is accomplished by categorizing and prioritizing findings in high and low performance and priority quadrants.

Rationale for Core Health Indicators:

When selecting core indicators for the assessment the following were considered:

- Indicators with national benchmarks
- Indicators which reflect issues of known importance to the community generated from primary data gathering
- Indicators which inform about target geographic areas, priority populations and social determinants of health
- Quality and usability of data indication

Selected indicators are organized using the University of Wisconsin's Population Health Institute's model and include socio-economic factors affecting health which are directly associated with unhealthy behaviors.

The indicators used combine some of the Cobb MAPP indicators with the hospital's chosen indicators reflecting those included in the County Health Rankings and the CHNA Data Set. Assigning recent statistical findings to the indicators supported gathered qualitative data and in the future will enhance WellStar Paulding Hospital's ability to track progress and measure success.

⁸¹ Health outcomes are snapshots of diseases in a community that can be described in terms of morbidity and mortality. They are measurable health indicators that may be used to identify and prioritize health needs. Catholic Health Association (March 2011) Assessing & addressing community health needs.

⁸²Appendix: Local public health system assessment – priority/performance strategy grid, page 78.

Figure 4: Core Health Indicators⁸³

Organized using the Population Health Model

Health Outcomes		 Lung cancer prevalence Heart disease prevalence Diabetes prevalence Breast cancer prevalence Premature/ age-adjusted death: cardiovascular disease, stroke, lung cancer, diabetes, motor vehicle crashes Asthma prevalence Suicide incidence Mental health status
Health Behaviors		Tobacco use in adults Physical Inactivity Obese adults Overweight adults Inadequate access to healthy food Heavy alcohol consumption Sexually Transmitted Infection rates Inadequate consumption of vegetable and fruits
Clinical Care		 Access to primary care Access to speciality care Access to mental health Diabetes screening' Mammography screening Colonoscopy screening Prostate screening Preventable hospital events Maternal / Child Health incidences: infant mortality, low birth weight and prenatal care
Social & Economic Drivers of Health		 Children in poverty Adults in poverty People without a high school diploma People without health insurance People living in Health Professional Shortage Area People who are linguistically isolated Unemployment rate Population receiving Medicaid
Physical Environment	$\left\{ \right.$	 Access to parks Access to recreational and fitness facilities Access to fast food restaurants Limited access to healthy foods Poor air quality

The list of common indicators were measured and compared to state and national benchmarks to identify the community's health status, assess health needs and determine gaps in care. Supplemented with primary data by engaging the MAPP process, community leaders, residents and key informants, the

⁸³ "A characteristic of an individual, population or environment which is subject to measurement and can be used to describe one or more aspects of the health of an individual or population." *Health Promotion Glossary*, World Health Organization, 1998.

collective data revealed emergent themes and areas of improvement backed by fact and anecdotal evidence.

Refer to the revised **Cobb2020 Health Indicator Comparison Chart**⁸⁴ per county and the **Core Health Indicators** below for a snapshot on how the WellStar Paulding Hospital community fairs against benchmarks. Baselines and targets for core health indicators are expressed as rates and percentages to compare and track current and future standings.

Demographics of the community served described in Section 3 of this written report also are indicators but are descriptive only and not compared to benchmarks or viewed as negative or positive.

<u>Table: 9</u> WellStar Paulding Hospital Core Health Indicators⁸⁵ Underlined, RED statistics indicate poor performance as compared with benchmarks / national data

Indicator	Paulding	GA	Benchmark or National Statistic
Lung Cancer Incidence (per 100,000 population)	93.90	71.60	67.20
Prostate Cancer Incidence (per 100,000 population)	132.10	167.80	151.40
Heart Disease Prevalence (percent of people age 18 or older told they have angina or heart disease)	<u>5.12%</u>	3.83%	4.26%
Diabetes Prevalence (% of adults age 20 or older with diabetes diagnosis)	10.90%	10.32%	8.77%
Breast Cancer Incidence (per 100,000 population)	118.60	119.7	122
Colon and Rectum Cancer Incidence (age-adjusted incidence rate - cases per 100,000 population per year) ⁸⁶	<u>53</u>	45	40.20 <38.6 (HP2020)

⁸⁴ Appendix: Page 75. Slightly modified and updated from the original Cobb2020 indicator list, 2012. Updates made April 2013.

⁸⁵ Statistics derived from Kaiser Permanente CHNA data platform in April 2013 unless otherwise noted. Includes data sources such as CDC BRFSS and National Vital Statistics, U.S. Census Data, American Community Survey, National Traffic 48.7 Safety Administration Fatality Analysis, CDC National Diabetes Surveillance System, the National Environment Public Health Tracking Network, and the Dartmouth Atlas of Healthcare Selected Measures of Primary Care Access

⁸⁶The Centers for Disease Control and Prevention, and the National Cancer Institute: State Cancer Profiles, 2005-2009.

Indicator	Paulding	GA	Benchmark
marcator	1 adidnig		or National Statistic
Premature Death	7,465	8,050	7,131
(Years of Potential Life Lost (YPLL) before age 75 per 100,000 population) Age-Adjusted Death Rate ⁸⁷ (per 100,000 population)	7,100	0,030	,,,2,2
-Cardiovascular Disease	181.7	252.1	252.1
-Stroke	38.2	44.8	39.05
-Lung Cancer	<u>57.6</u>	48.7	48.7
-Diabetes	19.1	22.7	22.7
-Motor Vehicle Crash Rate	9.04	13.70	11.13 <12.4 (HP 2020)
Suicide Incidence (per 100,000 population – an Indicator of mental health)	12.61%	11.02%	11.57 <10.2 (HP2020)
Asthma Prevalence (age 18 or older reporting they have asthma)	12.16	12.11%	13.09%
Mental Health Status (measured in number of days out of 30 ranked as poor mental health days)	2.9	3.4	2.3 (90 th percentile)
Physical Inactivity (County Health Rankings)	23.80%	24%	24.66% (CHNA data)
Tobacco Use in Adults	20%	19%	13% (90 th percentile)
Obesity in Adults (adults age 18 and older reporting a Body Mass Index above 30)	26%	28.18%	27.35%
Prevalence of Overweight Adults	36.29	36.18%	36.31%
Heavy Alcohol Consumption (2 drinks daily for men – 1 drink per day women)	10.30%	13.20%	16.61%

⁸⁷Data from the Georgia Department of Community Health, Division of Public Health, Office of Information and Policy. Online Analytical Statistical Information System (OASIS) - 2010

Indicator	Paulding	GA	Benchmark or National Statistic
Sexually Transmitted Infection Incidence (County Health Rankings – chlamydia rate ⁸⁸ per 100,000 population)	<u>224</u>	466	92* (90 TH percentile)
Inadequate consumption of vegetables and fruits (adults 18 or older reporting less than 5 servings daily)	74.60	76%	75.92%
People with Access to Primary Care (County Health Rankings)	<u>7,933:1</u>	1,611:1	1,067:1
Per 100,000 population	<u>13.34</u>	69.10	84.70
-People who didn't see see a doctors in past 12 months months due to cost ⁸⁹	15%/434	16%	n/a
**Diabetes Screening (County Health Rankings – percentage of Medicare enrollees that receive HbA1c screening in 2010) ⁹⁰	84%	84%	n/a
Mammography Screening (percentage of female Medicare enrollees ages 67-69 who had at least one mammogram over a two-year period) Prostate Screening 91	64.21%	64%	73%
(Statewide - men age 40 and up)			
Colon Cancer Screening (men age 50 and older who have had a sigmoid/colonoscopy)	62.40%	48.42%	51.79%

⁸⁸Chlamydia is the most common bacterial Sexually Transmitted Infection (STI) in North America and is one of the major causes of tubal infertility, ectopic pregnancy, pelvic inflammatory disease, and chronic pelvic pain. STIs are associated with a significantly increased risk of morbidity and mortality, including increased risk of cervical cancer, involuntary infertility, and premature death.

⁸⁹BRFSS. Self-reported by people ages 18 and up. National Center for Health Statistics and the CDC – aggregated over seven years.

⁹⁰Weakness in data as it indicates only Medicare claims which limits population evaluated to mostly ages 65 and older and may miss trends and disparities in younger age groups.

⁹¹OASIS Behavorial Risk Factors – *BRFSS survey*: prevalence of adult men over the age of 40 who have had a prostate screening in the last two years in the state of Georgia.

Indicator	Paulding	GA	Benchmark or National Statistic
Preventable Hospital Events ⁹² (Discharge rate per 1,000 Medicare enrollees for conditions that are ambulatory care sensitive)	93.23	68.39	66.54
Maternal/Child Health Incidences per 1,000 Population			
-Teen Birth (ages 15-19 giving birth)	33.40	68.39	66.54
-Infant Mortality	6.26	8.10	6.71 <6.0 HP2020
-Low Birth Weight	7.38%	9.36%	8.10%
-Late or No Prenatal Care (2011 – OASIS)	1.7%	4.1%	-
Poor Dental Health (percentage who report having lost teeth from decay, infection and disease)	17.71%	16.72%	15.57%
Poor Dental Utilization (percentage who report not going to the dentist within the year)	23.22%	29.12%	30.14%
Access to Mental Health Providers ⁹³	<u>5,979:1</u>	3504:1	-
Children in Poverty (percentage living below 100% Federal Poverty Level)	16%	27%	14%
People in Poverty ⁹⁴ (percentage living below 200%FPL) KEY DRIVER OF HEALTH	24.82%	35.29%	31.98%

92

⁹²Conditions that are ambulatory care sensitive (ACS) are conditions that could have been prevented if adequate primary care were available and accessed. *This statistic is relevant because ACS discharges demonstrate a possible return on investment from interventions that reduce admissions of uninsured or Medicare patients through better access to primary care, specialty care and preventive resources.*

⁹³Ratio of population to mental health providers – County Health Rankings. *Source:* HRSA Area Resource File, 2011-2012 - a collection of data from more than 50 sources, including: American Medical Association, American Hospital Association, US Census Bureau, Centers for Medicare & Medicaid Services, Bureau of Labor Statistics, and the National Center for Health Statistics.

⁹⁴ U.S. Census Bureau, 2006-2010 American Community Survey 5 Year Estimates

Indicator	Paulding	GA	Benchmark or National Statistic
People with No High School Diploma (total population age 25 or older) KEY DRIVER OF HEALTH	14.13%	16.52%	14.97%
People without Health Insurance ⁹⁵ (percentage of total county population under age 65 who are uninsured) KEY DRIVER OF HEALTH	22%	27%	15.7% in US (2011) ⁹⁶
People Living in a Health Professional Shortage Area ⁹⁷ (HPSA)	0%	63.13%	60.80%
People who are unemployed 98	7.80	8.50	8.10
Population receiving Medicaid ⁹⁹	10.86%	15.44%	16%
Linguistically Isolated People ¹⁰⁰	1.88%	5.87%	8.70%
Access to Parks (park accessibility with a half a mile from home)	3.32	13.39%	-
Access to Fast Food Restaurants (percentage of fast food per 100,000 population)	40.75%	71.17%	69.14%
Limited Access to Healthy Foods ¹⁰¹ (County Health Rankings –percentage of people living in a "food desert")	<u>6%</u>	8%	1%
Poor Air Quality (% of days with particulate matter 2.5 levels above the National Ambient Air Quality Standard (35 micrograms per cubic meter yr.)	2.94%	2.32%	1.16%

⁹⁵County Health Rankings, <u>www.countyhealthrankings.org</u>. *Data resource:* U.S. Census Bureau's Small Area Health Insurance Estimates (SAHIE) program produces estimates of health insurance coverage for all states and counties.

⁹⁶ U.S. Census Bureau, Health Insurance, 2011.

⁹⁷ A HPSA is an area with a shortage of primary care, dental or mental health professionals.

⁹⁸Percentage of civilian non-institutionalized population age 16 and older that is unemployed. *Source:* U.S. Bureau of Labor Statistics, Local Area Statistics, December 2012.

⁹⁹Source: U.S. Census Bureau 2006-2010 American Community Survey, 3-Year Estimate.

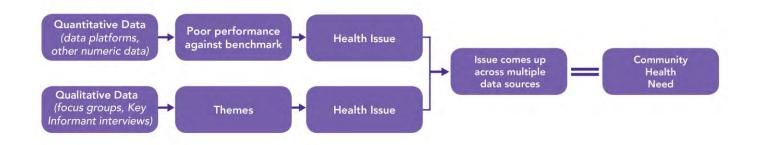
¹⁰⁰Percentage of the population ages five and older who speak a language other than English at home and speak English less than "very well."

¹⁰¹Defined as the percentage of low-income people living less than 10 miles from a grocery store, whereas in non-rural areas, it means less than one mile. Low income is defined as having an annual family income of less than or equal to 200 percent of the Federal Poverty Level for the family size. *Data source:* United States Department of Agriculture (USDA) Food Environment Atlas.

The MAPP strategic process followed in all counties served by WellStar Paulding Hospital was the conduit for identifying health indicators and collecting primary data to expose community health needs and winnable battles to achieve better population health, improve patient satisfaction and reduce cost.

Health needs¹⁰² were identified through interpretation and analysis of secondary and primary data utilizing the following CHNA assessment process and criteria:





Quantitative Data – Top Community Needs

Assigning statistics to core health indicators gave a broader, overarching view of the health status of the community served. 104

Qualitative Data – Top Community Needs

Health disparities from socio-economic factors, low education attainment and limited access to care were overarching themes. The necessity for more education about available resources, preventive care and care access also was thematic across all counties. *A sampling of expressed needs:*

Paulding:

- Obesity and nutrition
- Diabetes
- · Lack of insurance and inadequate supply or low or no cost medical services especially mental health
- Easy to use, accessible public transportation
- Lack of information or knowledge on health

42

¹⁰² Health outcomes that are disproportionately impacting a population identified through secondary and primary data.

¹⁰³From Kaiser Permanente CHNA Toolkit Part 2: Identifying Community Needs (page 10).

¹⁰⁴See WellStar Indicators list on page 37 and in Appendix, page 75.

- Lack of pediatric and specialty services
- Increased mental health services
- Teen pregnancy
- Drug and alcohol abuse services
- Asthma
- Dental care

Health Needs

All identified health needs are grouped by how they impact the overall health of the community, not by importance:

Links to leading causes of death

- Cardiovascular Disease is a health need as it's the leading cause of death, premature death and
 illness in the communities served and is often a by-product of physical inactivity, poor nutrition,
 obesity, smoking, and diabetes.
- **Stroke** is a health need based on mortality rates and is caused by obesity and being overweight, smoking, high blood pressure and cholesterol, poor nutrition, diabetes, cardiovascular disease, and heavy consumption of alcohol.
 - Nine modifiable risk factors account for more than 90 percent of the population attributable risk for cardiovascular disease and stroke: smoking, dyslipidemia, hypertension, diabetes, abdominal obesity, psychosocial factors, daily consumption of fruits and vegetables, excess alcohol consumption and lack of physical activity.
- Lung cancer is a health need since it's a leading cause of death and is linked to behaviors like smoking and even environmental factors like poor air quality. Incidence of lung cancer exceeds national levels in Paulding County. The CDC notes two-thirds of cancer deaths are associated with behavioral and lifestyle factors like tobacco use, diet, obesity, and lack of exercise.
- Breast Cancer is a health need based on incidence rates in the communities served. It's related to
 the rates of mammography screenings an effective tool for early diagnosis for a better prognosis.
 Some modifiable risks for breast cancer are reduction in daily alcohol consumption, avoidance of
 tobacco, weight management, and an increase in physical activity.
- Prostate Cancer is a health need based on incidence levels in Cobb and Cherokee and the lower rates of prostate screenings – an effective tool for early diagnosis for a better prognosis. May indicate a lack of access to preventive care.
- **Colon Cancer** is a health need since all counties rank above the Healthy People 2020 benchmark of <38.6 per 100,000 population. This indicator is relevant because engaging in preventive behaviors allows for early detection and treatment of health problems. This indicator can also highlight a lack of access to preventive care, a lack of health knowledge, insufficient provider outreach, and/or social barriers preventing utilization of services.

• **Chronic obstructive pulmonary disease** is a health need since it's a top five leading cause of death in the WellStar five-county service area and may be related to smoking and environmental factors.

Current behaviors that are determinants to future health

- Physical Activity is a health need since the lack of physical inactivity may lead to significant health issues like obesity and chronic conditions such as poor cardiovascular health, diabetes and cancer. Healthy lifestyle prevention-based priorities like physical activity address 75 percent of the preventable deaths and illness, especially the leading cause of deaths heart disease, cancer and stroke. Community members cited the need to do more education about healthy lifestyle choices and offer incentives and more opportunities and resources to promote change.
- Healthy Eating is a health need since poor eating choices and inadequate consumption of healthy
 foods is a cause of significant issues like obesity and diabetes, along with other chronic diseases.
 Poor nutrition was cited as a primary concern in Paulding County. The lack of accessibility to
 healthy foods (also noted in the indicators) makes it difficult to make healthy food choices.
- **Smoking** is a health need because it's significant factor to causing future health issues and possibly premature death from the leading causes of death including lung cancer, chronic obstructive pulmonary disorder, and cardiovascular disease. Hypertension and coronary artery disease leading to heart attacks is more likely to happen in smokers. It was cited as a winnable battle for public health.
- Obesity (and overweight) is a health need because it indicates unhealthy lifestyle choices of poor nutrition and physical inactivity and puts the community at risk for other issues like chronic disease, especially cardiovascular disease and stroke, and mental health (depression) conditions. Obesity is related to unhealthy eating, mental health, the lack of community access to grocery stores, parks, recreational facilities, and the over- abundance of fast food restaurants. Obesity was the first specific "biggest health need" among MAPP survey respondents and mentioned as a priority in Key Informant interviews. The estimated average hospital length of stay for obese individuals is 60 percent longer than for normal-weight individuals nationwide.
- **Alcohol** is a health need since heavy consumption¹⁰⁶ can lead to health issues like cirrhosis, motor vehicle death and cancers. It also may indicate untreated mental and behavioral health issues which are cited as being underserved areas in the community.

Cause significant health issues

Diabetes is a health need as it causes significant health issues if left unmanaged and contributes to
other chronic illness including cardiovascular disease, stroke and hypertension. The risk for type 2
diabetes increases with obesity, being overweight and poor nutrition and is related to lack of care
access in underserved communities, a lack of health knowledge, insufficient provider outreach,

¹⁰⁵Zizza C, Herring AH, Stevens J, et.al. Length of Hospital Stays Among Obese Individuals. *Am J Public Health*, 2004; 94: 1587-91.

¹⁰⁶ Heavy consumption is defined as more than two drinks per day for men and one drink per day for women.

and/or social barriers preventing utilization of services. It commonly is an underlying factor in premature death from other chronic diseases.

- Mental Health is a health need since overall health depends on both physical and mental wellbeing.
 An indicator of poor mental health is based on suicide incidence rates which surpass national benchmarks in Paulding County which often are a sign of poor mental health. Key Informants also cited the lack of accessible mental health services as a health need and community concern.
 Overall health depends on physical and mental wellbeing.
- **Air Quality** is a health need indicated by poor air quality levels in the communities served contributes to respiratory issues and overall poor health. This environmental factor, along with safety, could possibly keep people indoors and not engage in physical activity.
- **Asthma** is a health need because it's a prevalent problem often exacerbated by poor environmental conditions (related to poor air quality levels in all counties).

Highlights a lack of access to preventive care

- Breast Cancer Screening is a health need as the community is below national measures and is link
 to early diagnosis of breast cancer for better survival rates. Preventive care was mentioned by Key
 Informants as a privilege for those with insurance those without had no access to get proper
 screening and healthcare check-ups.
- Colon Cancer Screening (sigmoid/colonoscopy) is a health need because engaging in preventive behaviors allows for early detection and treatment of health problems. The lack of preventive screening for colon cancer highlights a lack of access to preventive care, a lack of health knowledge, insufficient provider outreach, and/or social barriers preventing utilization of services.
- Prostate cancer screening is a health need since it points to a lack of access to preventive care, a
 lack of health knowledge, insufficient provider outreach, and/or social barriers preventing
 utilization of services. Without appropriate screening and early intervention, prostate mortality
 rates will increase.
- Dental Care is a health need as it's a sign of a medically underserved area and disengagement from
 preventive behaviors which decrease the likelihood of developing future problems. It also
 highlights possible social barriers to utilization.

Highlights a lack of health knowledge

- **Teen Pregnancy** is a health issue since it indicates unsafe sex which may or may not be linked to a lack of education. In many cases, teen parents have unique social, economic and health support services. Teen pregnancy was cited as a key winnable battle area for public health.
- Education is a health issue since a lack of health promotion and literacy contributes to a decrease
 use of preventive care and unhealthy lifestyle choices. Insufficient information or knowledge on
 health was cited in the Paulding Key Informant report as barrier to health and quality of life.

This reflects the common theme among focus group participants in Cobb for the need for more education and information about available services in the county. MAPP Key Informants noted the lack of continued adult education on daily lifestyle choices with nutrition and exercise. Education and prevention programs were seen as equally important.

• **Sexually Transmitted Infection** is a health issue since it's a measure of poor health status and the prevalence of unsafe sex practices which may or may not be linked to a lack of education. It is cited as a key winnable battle for public health.

Highlights the existence of health disparities

- **Transportation** is a health need since limited transportation is a barrier for accessing health services. Paulding County Key Informants cited the county's public transportation as limited and the need for it to be more affordable and easier to use.
- Access to care is a health need since it contributes to health disparities and is a leading barrier to improving the health of the community. Affecting access is the supply and accessibility of facilities and primary care physicians causing preventable hospital stays which could otherwise be prevented if adequate primary care, specialty care and preventive resources were available and accessed. Across the board, Paulding County exemplified the differences in health that exist between urban and more rural counties due in large part to care access issues.

The uninsured population surpasses the national benchmark in the communities served and is a key driver of poor health. It affects access to care with many uninsured people refusing doctor visits due to financial hardship. For people who do have coverage, many cited frustration with coverage limitations - non-acceptance of Medicaid and Medicare. An uninsured community is limited to receiving needed primary and specialty care which directly relates to poor health status.

Economic barriers (low-income, employment, lack of insurance in Paulding County) were mentioned as major barriers to care access. MAPP focus group participants noted the excessive cost of medical expenses and health insurance along with the inequities in healthcare services as external impediments to living a healthy life.

Prenatal care is a health issue since infant mortality in Paulding County surpasses the Healthy
People 2020 benchmark and indicates the existence of broader issues pertaining to access to care
and maternal and child health. The prevalence of maternal and child health issues are higher with
women who are medically underserved, uninsured, under-educated, and without adequate access
to care.

Health needs not assessed and why

All sexually transmitted infections (STI) and teen pregnancy were not assessed leaving awareness education with schools, family and churches. From a health system standpoint, STI education can be offered, but the issue is more cultural and societal.

Improvement to health needs stemming from socioeconomic and physical environmental issues get traction from public policy and education. A health system can complement efforts to impact policy, but

has to rely on public health, state and local municipalities and federal governmental agencies to drive these types of health improvements.

Prioritized Health Needs:

Selection criteria for WellStar Paulding Hospital's prioritized health needs was primarily based upon the bandwidth to build a sustainable community benefit model focused on preventable health behaviors and access to care. The goal – to make the largest impact on the overall health of the community, including vulnerable populations. Other criteria included:¹⁰⁷

- Severity of issue/degree of poor performance against the benchmark
- Clear disparities/inequities
- Existing attention, facilities and resources dedicated to the issue
- Effective and feasible interventions exist
- A successful solution has the potential to solve multiple problems
- > Opportunity to intervene at the prevention level

WellStar Paulding Hospital used the CHNA Prioritization Matrix 108 to choose priority health needs by rating identified health needs against the above criteria using 3 = criterion met well; 2 = criterion met; 1 = criterion somewhat met; 0 = criterion not met. A health needs' priority score was the sum of the ratings for each criterion. The resulting prioritized needs are ranked by the priority score – high, medium and low:

Table 10: WellStar Paulding Hospital's Prioritized Health Needs

	HIGH	MEDIUM	LOW
Access to Care		Breast Cancer (Screening)	Transportation
Chronic Disease*	Cardiovascular Disease	Prostate Cancer (Screening)	Air Quality
	Cancer	Colon Cancer (Screening)	Dental Care
	■ Lung		
	Colon		
	Breast		
	Prostate		
	Stroke	Alcohol	Sexually Transmitted Infections
	Chronic Obstructive Pulmonary	Prenatal Care	Teen Pregnancy
	Disease		
	Diabetes		
Healthy Lifestyles	Physical Activity		
	Healthy Eating		
	Obesity		
	Smoking		
	Education		
Mental / Behavioral Health			

¹⁰⁷Guidelines found in the Kaiser Permanente CHNA Toolkit 2, September 2012.

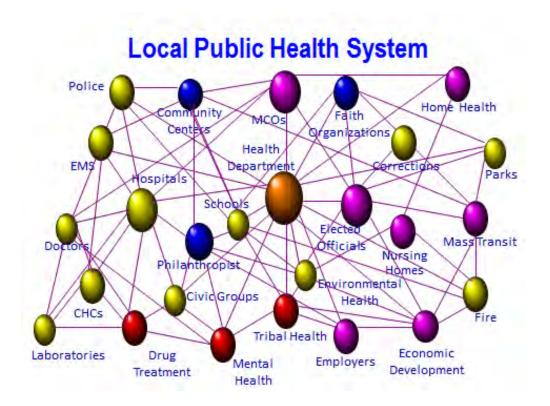
¹⁰⁸ Appendix: Prioritization Toolbox template, Kaiser Permanente CHNA Toolkit Part 2, September 2012, page 80.

The WellStar Paulding Hospital community has myriad facilities, assets and resources to serve the needs of its community. One of the most valuable assets to achieve a sustainable community benefit model is a collaborative, integrated local public health system (see Figure 6).

A **list of community facilities, assets and resources** (many CHNA collaborators) available to respond to the health needs of the communities served include can be found in the Appendix on **page 95**. This list will be periodically updated for accuracy and inclusiveness.

Also, the Atlanta Regional Commission compiled a comprehensive catalogue list of services in the WellStar Health System five-county service area. Click to access the resource list for <u>Paulding</u> County.

Figure 6:
Integrated Local Public Health System¹⁰⁹



¹⁰⁹ This egg diagram shows the many contributors to health and delivery of the Essential Public Health Services in the community and the benefits of CHNA coalitions and collaborations.

48

Table Citations:

Table #	Title	Page #
1	Vulnerable Populations and Related Key Drivers of Health	6
2	CHNA Objectives and Key Findings	7
3	County Health Outcomes and Factors Rankings	12
4	WellStar Paulding Hospital Primary Service Areas by Sub-	
	Markets and Zip Codes	21
5	Leading Causes of Death	28
6	County-Specific Demographics	28
7	Description of Data Sources and Dates	33
8	MAPP Assessment and Emergent Themes	37
9	Core Health Indicators	40
10	Prioritized Health Needs	52

Map Citations

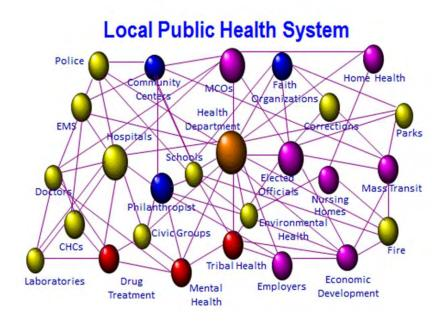
Map#	Title	Page #
1	County Map	19
2	WellStar Paulding Hospital / WellStar Health System Service Area Overlap	20
3	Patient Origin	22

Figure Citations:

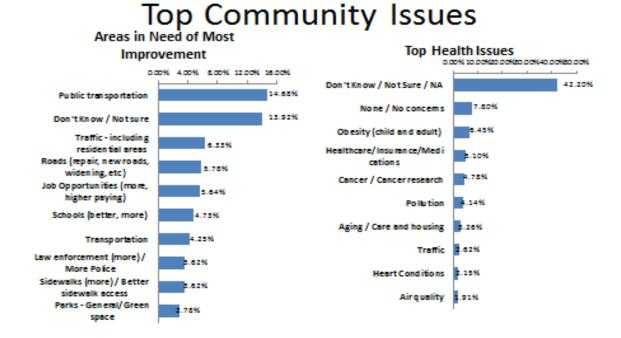
Figure #	Title	Page #
1	Model of Population Health	11
2	Targeted Areas of Change: Basis of Implementation	15
	Strategy &Community Benefit Plan	
3	MAPP "Action Cycle"	36
4	Key Health Indicators	40
5	Integrated Local Public Health System	54

Executive Summary

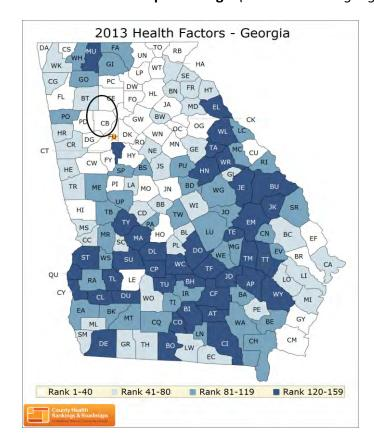
1- Local Public Health System Egg Diagram



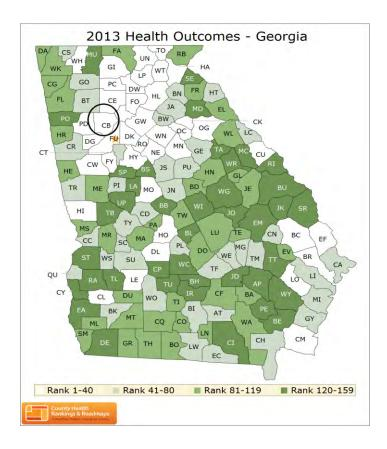
2 - Top Community Health Needs Chart - Cobb County



- County Rankings 2013 Health Factors: Map of Georgia (Service areas highlighted)



4 - County Ranking 2013 Health Outcomes: Map of Georgia (Service area highlighted)



5 - Community Strengths & Themes Assessment - Key Informant Interview Survey Template for Paulding County and Report (follows Cobb MAPP template for Cobb County)

KEY INFORMANT INTERVIEW

Community Themes & Strengths Assessment Paulding County

Date:	_Start time:		_ End time:	
Name:		_ Title:		
Agency/Organization: _				
#of years living in count	y: # of years	in current	position:	

Interviewer's Initials:

Introduction: Good morning/afternoon. My name is [interviewer's name]. Thank you for taking time out of your busy day to speak with me. I would like to remind you that your participation in this interview is completely voluntary. I'll try to keep our time to 30 minutes only.

WellStar is gathering local data as part of developing a plan to improve health and quality of life in Bartow/Cherokee/Paulding County. Community input is essential to this process.

You have been selected for a key informant interview because of your knowledge, insight and familiarity with the community. The themes that emerge from these interviews will be summarized and made available to the public; however, individual interviews will be kept strictly confidential.

To get us started, can you tell me briefly about the work that you and your organization do in the community?

Thank you. Next I'll be asking you a series of questions about health and quality of life. As you consider these questions, keep in mind the broad definition of health adopted by the World Health Organization: 'Health is a state of complete physical, mental and social well-being and not merely the absence of disease or infirmity,' while sharing the local perspectives you have from your current position and from experiences in this community.

Questions:

- 1. In general, how would you rate health and quality of life in Bartow/Cherokee/Paulding County?
- 2. In your opinion, has health and quality of life in the County improved, stayed the same, or declined over the past few years?
 - a. Can you briefly explain why you think the health and quality of life in the County has improved, stayed the same, or declined over the past few years?
- 3. Are there people or groups of people in the County whose health or quality of life may not be as good as others?
 - a. Who are these persons or groups (whose health or quality of life is not as good as others)
 - b. Why do you think their health/quality of life is not as good as others?
- 4. What barriers, if any, exist to improving health and quality of life in the County?
- 5. In your opinion, what are the most critical health and quality of life issues in the County?
- 6. What needs to be done to address these issues?
- 7. What specific actions, policy or funding priorities would you support because they would contribute to a healthier County?
- 8. In your opinion, what else will improve health and quality of life in the County?
- 9. What support systems currently exist within the County during times of need and stress?

<u>Close:</u> Thanks so much for sharing your concerns and perspectives on these issues. The information you have provided will contribute to develop a better understanding about factors impacting health and quality of life in the County. As a reminder, summary results will be made available by WellStar and used to develop a community-wide health improvement plan.

Community Health Needs Assessment (CHNA) – Paulding County, Georgia
Process and Key Informant Reporting for WellStar Health System
Prepared by Ron Chapman, Consultant and Facilitator
April 12, 2013

Overview and Background

In 2012, the Public Health Department of Cobb and Douglas Counties (Georgia) performed a comprehensive Community Health Needs Assessment (CHNA) for the purpose of developing a Community Health Improvement Plan (CHIP). WellStar Health System participated in that process as part of the

Steering Committee established to oversee the CHNA, the CHIP and its implementation. This consultant has been involved in that process as a designer and facilitator as well as in targeted consultative activities.

Late in 2012, WellStar explored the possibility of expanding the reach of the assessment performed in Cobb and Douglas into adjacent counties (Bartow, Cherokee, and Paulding) in which it operates. The basic premise was that a substantial part of the findings from Cobb and Douglas should be generalizable to these additional areas given the many geographical and demographic similarities. Furthermore, that targeted key informant interviews in the counties could further validate the findings while adding valuable information on variations and gaps unique to these additional communities.

In order to validate the premise, in January 2013 WellStar and the consultant met with representatives of the District and County Public Health Departments for Cherokee and Paulding Counties. During that session, a representative from Cobb and Douglas presented their results, which are included as a supplement to this report. On the whole, the group concurred in large part with the findings as well as the planned key informant approach. In February, a similar briefing occurred with a public health representative in Bartow County.

This total body of information will be used by WellStar in strategic planning to determine how best to respond to the needs in all five counties. This strategic dialogue would take place between April and June 2013.

Process Overview

Representatives from the Public Health Departments in Bartow, Cherokee and Paulding Counties agreed to each identify ten to twelve well-informed key stakeholders in their communities. Subsequently, the consultant interviewed as many as possible using a slightly modified version of the instrument developed and validated in Cobb Douglas. That tool is also provided as a supplement to this report.

This report will be reviewed for feedback and enhancement with the representatives from the Public Health Departments in Bartow, Cherokee and Paulding Counties. Their comments will be incorporated into this reporting. That final compilation will be provided to the Public Health Departments as well as the key informants. WellStar will then incorporate the information into their strategic processes.

Recommendation: WellStar has engaged in enhancing their collaboration and partnership with these Public Health Departments through this process, which in turn extends to key informants. To further that community partnership, WellStar would benefit from reporting the results of their strategic dialogue to the departments and communities. Indeed, it would be extremely beneficial to all parties and the public's health for the reporting to expand into community dialogue.

Paulding County – Findings

Only five key informants were able to provide interviews. Those respondents were disproportionately focused on children's needs with representatives from education, children's and juvenile services,

community-based organizations and children's health. In addition senior and transit services were represented.

- Overall Health and Quality of Life
 - Perceived health and quality of life are largely good, though there is acknowledgment that this does not extend to those who for various economic or other reasons are excluded from the benefits of the larger community.
 - Key factors in this positive perspective include:
 - Appreciation of the rural and scenic character of the area with some small city benefits, and
 - A fair amount of comfort with overall economic conditions and realities.
- Trending for Health and Quality of Life
 - Consistently, the respondents believe there has been a general downward trend over recent years. This is largely due to erosion in economic vitality. Note: This is not apparently at odds with the relative comfort of overall economic conditions in the county, rather a recognition that those conditions have weakened.
 - There is acknowledgment that economic growth due to proximity to the metropolitan Atlanta area has brought with it improvements associated with growth such as increasing business and retail options, and improvements in education.
 - Several references pointed to gaps in services such as pediatric medicine and other specialties.
- Disparately Affected Populations or Sub-Populations
 - o Those lacking medical, dental and vision insurance,
 - o Persons of low socio-economic status, and
 - Children and elders who lack access to health systems
- Barriers to Health and Quality of Life
 - Nearly every respondent mentioned lack of access in some form or another including:
 - Lack of insurance,
 - Few providers willing to accept patients via Medicaid and Tricare,
 - An inadequate supply of low or no cost medical services especially mental health services,
 - Limitations of public transportation, and
 - A combination of insufficient information or knowledge on health, as well as some historical reluctance to seek care except when the need is significant or dire.
- Primary Conditions of Concern
 - Obesity and nutrition
 - Diabetes
 - Teen pregnancy
 - o Drug and alcohol use
 - Asthma
 - Dental care

- Key Actions, Policies or Funding Priorities
 - Increased medical solutions that are no or low cost including better access to specialty care.
 - o Approaches to increase health knowledge as well as the options that are available.
 - o Easy to use, affordable public transportation.
 - o Increased mental health services including substance abuse.

Consultant Observations

While the purpose of this report is not to interpret the findings, a few points seem to be appropriate.

- While the sample of key informants is small and biased toward the needs of children, the tenor and content of the responses is very consistent with that in Bartow, Cherokee, Cobb and Douglas Counties especially when compared to more rural aspects.
- The matters of access are dominant, with very similar barriers and challenges.
- Likewise the array of conditions of concern is very comparable to the other counties.

Additional Comments – Department of Health Debriefing

On April 8, 2013, a debriefing was held with district and local public health representatives. The contents above were discussed with additional information contributed in summary as follows:

- While those interviewed were principally involved in children's and youth affairs, the issues and concerns identified are applicable to the adult community as well.
- Paulding County has had exceptional development in the past decade as a bedroom community of the Atlanta metropolitan area. Without rigorous community planning, the result has been underdeveloped collaborative capacity with obvious implications for the local public health system. While some coalition presence exists, there is a need for communication and coordination with regard to health and health services.
- One consequence of that growth has been an upwelling of young couples and families. This creates a particular need for obstetric, gynecological and pediatric specialties. On another note, the lack of adequate oral health care is significant.
- Another priority should be health information and literacy, especially in reproductive health and family planning. This affirms feedback from informants that suggested health knowledge and treatment options are insufficiently understood in the community.
- Unfortunately, state and county funding for public health is significantly less than in comparable communities. This is a consequence of historical allocation mechanisms and formulas that are in the process of modification. However, this history leaves a cumulative deficiency in health and well-being.
- Similarly to Cherokee and Bartow Counties, there is some perception that WellStar is not a significant community partner. This should be a factor in any strategy development.

6 - Leading Causes of Death - National Age-Adjusted Death Rate

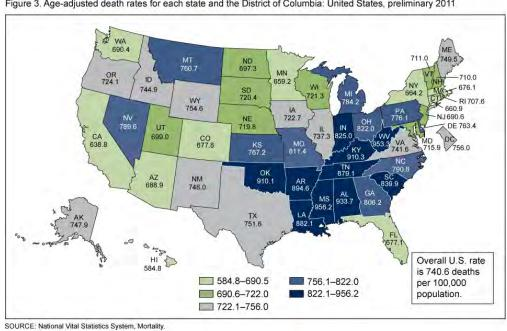


Figure 3. Age-adjusted death rates for each state and the District of Columbia: United States, preliminary 2011

Community Collaboration & Process

7 - CDC Community Transformation Grant Recipients 2011 - Map of National Award Recipients showcasing Cobb County





^{8 -} WellStar Health System CHNA Collaborators (not an all-inclusive list—*Cobb Key Informant names are undisclosed per an agreement with Cobb & Douglas Public Health.*)

WellStar Health System CHNA Collaborators

COLLABORATOR	SECTOR	AREAS OF SERVICE*	Description of Expertise
A.L. Burruss Institute of Health Policy Research, Kennesaw State University Richard Engstrom, Interim Director and Assistant Professor of Political Science and International Affairs Kelleigh Trepanier, Assistant Director		 Community Strengths & Themes Workshop Participant Conducted surveys of community stakeholders (Cobb Key Informant interviews) 	Enhances the ability of governmental agencies and non-profit organizations to make informed decisions for the public good by providing relevant data, technical resources and skill development.
American Cancer Society	Local/national health	Cabb 2020 months an	<u>.</u>
Barbara Rush, Senior Community Manager(replaced former employee/collaborator)	organization	 Cobb2020 partner Cobb MAPP Steering Committee 	Advocates for cancer research, education, prevention and treatment
Atlanta Regional Commission (ARC) Jennifer Curry, MPH, Health & Wellness Coordinator for the Aging Division Cheryl Mayerik, Lifelong Mableton Manager	Community planning	 Cobb2020 partner Cobb MAPP Steering Committee 	Unifies the region's collective resources to prepare the metropolitan area for a prosperous future. It does so through professional planning initiatives, the provision of objective information and the involvement of the community in collaborative partnerships
Austell Community Task Force Michael Murphy, Chairman & Senior Executive Public Health Accountant	Neighborhood organization	Cobb2020 partnerCobb MAPP Steering Committee	Catalysts for positive change movements in education, employment, and justice
Northwest Georgia Public Health / Bartow County Health Department Cathy Green , RN, BSN, MPH, County	Public health	Key Informant - Bartow	Provides health care to citizens of Bartow County
Nurse Manager Restau County Reard of Health		. Vou Informant Doubou	
Bartow County Board of Health		Key Informant - Bartow	
Peggy Martin, President			
Bartow County Commission Lane McMillan, Assistant County Administrator	County government	Key Informant - Bartow	Works with the government authority of the county
COLLABORATOR	SECTOR	AREAS OF SERVICE*	Description of Expertise
Bartow County Health Department Cathy Green, RN, BSN, MPH, County Nurse Manager	Public Health	Key Informant - Bartow	Serves the entire population of Bartow County

Commerce				community while enhancing the economy and quality of
Cherokee County Chamber of	Employers	•		Promotes business and the
Barbara Jacoby, Director of Public Information, Communication and Partnerships COLLABORATOR	SECTOR	AREAS	OF SERVICE*	Description of Expertise
Cherokee County Board of Education	Education	•	Key Informant - Cherokee	Represents the K-12 in Cherokee County
Association Fred Goodwin, President				Christian community serve needs in Cherokee County
Centers for Disease Control (CDC) Teresa Daub, Public Health Advisor Cherokee Christian Ministerial	Federal health agency Faith-based organization	•	Cobb2020 Advisor Key Informant - Cherokee	Collaborates to create the expertise, information, and tools that people and communities need to protect their health through health promotion, prevention of disease, injury and disability, and preparedness for new health threats. Provides a means for the
The Center for Family Resources Jeri Barr, CEO	Non-profit serving vulnerable populations	•	Community Transformation Grant Leadership Team	Provides temporary financial assistance to stabilize families in crisis; housing for lowincome and homeless families in a safe and secure environment; and education and training to individuals and communities to increase economic capacity and personal growth
Bethesda Community Clinic Karen Fegely, Chief Executive Officer	Clinic serving vulnerable populations	•	Key Informant - Cherokee	Dedicated to providing quality, affordable health care services to Cherokee County's "working poor"
Bartow Health Access Roberta Green, Director J. Paul Newell, MD, Behavioral and Emotional Health Committee	Healthcare provider to vulnerable populations	•	Key Informants - Bartow	Provides accessible health care for those without insurance; more specifically, to create premier health status in our community, by enhancing, coordinating and providing plans and partnerships, which address accessibility, accountability, and prevention, education and information
Carolyn Johnson, Program Director	Justice System	•	Key Informant - Bartow	Provides insight into juvenile delinquency matters — treatedcivil or family law matters — deals with truancy or drug dependency issues
Bartow County Juvenile Court	location Contains		Karalafannant Dantan	Dunidan incieht into ivusnila

Cherokee County Division of Family and Children Services Charity Kemp, Director	County agency representing children	•	Key Informant - Cherokee	Responsible for welfare and employment support, protecting children, foster care and other services to strengthen families.
Cherokee County Senior Services Nathan Brandon, Director	Non-profit representing elderly	•	Key Informant – Cherokee	A non-profit serving the needs of Cherokee's senior population
Cherokee FOCUS Sonia Carruthers, Chief Executive Officer	Non-profit representing families	•	Key Informant - Cherokee	Exists to improve the lives of the children and families of Cherokee County – a collaborative organization
The Church at Chapel Hill Frank Smith, Outreach Director and founder of The CarePlace	Faith-based organization	•	MAPP partner- Douglas	Church with campuses in located in Douglasville and Bremen. Outreach Director oversees and develops ways to connect our church body to ministries and outreaches within the community including The Pantry, Hope Project and The CarePlace – a church initiative.
City of Canton Lorrie Waters, Manager – Human Relations	Municipality & Employers	•	Key Informant - Cherokee	Municipal government representative of city employees
City of Kennesaw LisaRae Jones, Director of Human Resources	Municipality	•	Cobb2020 partner Cobb MAPP Steering Committee	Provides quality HR services in order to attract, develop and retain a diverse workforce within a supportive and cohesive work environment
City of Marietta Beth Sessoms, Economic Development Manager	Municipality t	•	Cobb2020 partner Cobb MAPP Steering Committee	Cobb's county seat and has 60,000 residents, five historic districts and its own public school system
Cobb2020 Partnership Jay Dillon, Chair, Cobb2020 and Director of Communications for Cobb County School District	Community collaborative	•	Cobb2020 Chairman Cobb MAPP Steering Committee	A multi-sectorial strategic partnership to assess the healthcare needs of Cobb via the MAPP process

COLLABORATOR SECTOR AREAS OF SERVICE* Description of Expertise

Cobb Chamber of Commerce Slade Gulledge, Director, Government Relations Nelson Geter, Economic Development Executive Director David Connell, President & CEO	Employers	 Cobb2020 partner Cobb MAPP Steering Committee Community Transformation Grant Leadership Team Cobb2020 Advisor 	Brings the community and its leaders together to create jobs and strengthen the economy and quality of life so businesses and the community can achieve more
Cobb Community Foundation Tommy Allegood, Executive Director (replaced former collaborator Robin Bradley)	Foundation	 Cobb2020 partner Cobb MAPP Steering Committee 	Works with individuals and organizations to create endowment funds helping donors connect their charitable interests to a variety of important community needs through grants, specific gifts, and scholarships
*Cobb County Board of Commissioners JoAnn Birrell, Commissioner & Tim Lee, Commissioner, District 3 Chairman	County government	Cobb2020 Advisors	Works to provide efficient, effective and responsive government that delivers quality services. Cobb County operates under the commission-county manager form of government.
Cobb and Douglas Community Services Board Bryan Stephens, LPC, MBA, Director of Intake/Access and Outpatient Services		 Cobb2020 partner Cobb MAPP Steering Committee Community Themes and Strengths Workgroup Participant 	Serves in the behavioral healthcare arena spanning Cobb and Douglas counties - provides citizens challenged by mental health, developmental disabilities and/or addictive disease issues with appropriate care and resources. The agency also serves children, adolescents and adults and offers a wide array of clinical and support services.
Cobb and Douglas Public Health Jack Kennedy, MD, District Health Director and Vice-Chair of Cobb2020 Jennifer Munoz, Planning and Quality Manager Cathy Wendholt-McDade, District Healthy Behaviors Director Lisa Crossman, Director for the Center of Community Health +Rose Bishop, Public Health Nurse Supervisor, Family Support Pregnancy Services Karla Ayers, PH Nursing Supervisor Beverly Kartheiser, Health Educator	Local health department	 Cobb2020 partner Cobb MAPP Steering Committee Community Transformation Grant Leadership Team MAPP partner - Douglas Cobb MAPP Key Informant Report Writer Cobb MAPP Implementation Team Members - Healthy Lifestyles +Access to Health Services Implementation Team - Douglas MAPP partner - Douglas 	Partners, promotes and protects the health and safety of the residents of Cobb and Douglas counties
COLLABORATOR	SECTOR	AREAS OF SERVICE*	Description of Expertise

COLLABORATOR	SECTOR	AREAS OF SERVICE*	Description of Expertise
Cobb County Government	County government	 Cobb2020 partner 	Plans, designs, manages and

Cheryl Mayerik, Mobility Transportation Coordinator, Cobb County Department of Transportation(previously with ARC of the program manager for Lifelong Mableton)	15	 MAPP Steering Committee 	delivers a network of transportation services and travel options to the general public, including older adults, people with disabilities and individuals with lower incomes
Robert Quigley, Director, Cobb Count Government Communications Michael Hughes, Director of Econom Development & Pam Breeden, Executive Director	•	 Cobb2020 Advisor Community Transformation Grant Leadership Team 	
Cobb County Parks and Recreation Eddie Canon, Director	Parks and recreation	Cobb MAPP Implementation Team Member – Healthy Lifestyles	Provides facilities for Cobb County citizens to use their leisure time in a constructive, healthy, gratifying and inexpensive manner, and give the county's youth the body- building and mind-expanding opportunities
Cobb County School District Jay Dillon, Director of Communications and Chair of Cobb2020	School system	 Cobb2020 partner Cobb MAPP Steering Committee Community Transformation Grant Leadership Team 	Serves all of the school district's stakeholders by providing important information about the district as a whole, especially information about issues that may impact the educational process or result in major change
Cobb County School District Mark Anderson, Supervisor, Health and Physical Education	School system	 Cobb MAPP Implementation Team Member 	"
Cobb County Sheriff's Office Lynda Coker, Chief Deputy Sheriff	Public safety	Cobb2020 partnerMAPP Steering Committee	Targets its prevention se programs toward the county's youth working cooperatively with the school system to address specific problems such as truancy and drug abuse
Cobb Senior Services Pam Breeden, Director	County-based senior service agency	 Cobb MAPP Steering Committee Member Cobb2020 partner Community Transformation Grant Leadership Team 	Provides an array of services including the operation of eight senior centers which include three neighbourhood centers, four multi-purpose centers, and the Senior Wellness Center
COLLABORATOR	SECTOR	AREAS OF SERVICE*	Description of Expertise
The Community Health Center of	Health clinic	MAPP partner - Douglas	Provide medical and dental

Austell David Aten, Executive Director				health services at discounted, affordable rates to everyone who visits by partnering with businesses, community groups, local governments, and individuals
*/***Division of Family and Child Services (DFCS) Sabrina Watson, Acting Director	Government agency Vulnerable populations	Tear	PP Implementation m Member – Access to Ith Services	Investigates child abuse; finds foster homes for abused and neglected children; helps low income, out-of-work parents get back on their feet; assists with childcare costs for low income parents; and provides support services and innovative programs to help troubled families
Douglas County Chamber of Commerce Kali Boatright, President and CEO	Employers	• MAF	PP partner - Douglas	Promotes, supports and attracts business for the advancement of Douglas County community
Douglas County Government Richard Hagan, Executive Director, Douglas County Senior Services	County government	• MAP	PP partner – Douglas	Provides services to Douglas County citizens
Wes Tallon, Director of Communications & Community Relations & Ron Roberts, Division Manager, Department of Transportation		Impl	ess to Health Services lementation Team nbers – Douglas	
Douglas County School System Gordon Pritz, Superintendent	School system	• MAF	PP partner – Douglas	Serves K-12 in Douglas County
Carol Lindstrom, School Board Member, District 9		Impl	ess to Health Services lementation Team nber – Douglas	
Renee Davis, Parent Mentor		• MAP	PP partner - Douglas	
Douglas Community Services Board Christine Steadman, MSW, Grants Specialist	Public agency – vulnerable populations	• Acce	PP Partner – Douglas ess to Health Services lementation Team nber - Douglas	A public agency created by state law to provide mental health, developmental disability, and substance abuse services in Douglas County

COLLABORATOR	SECTOR	AREAS OF SERVICE*	Description of Expertise
Douglas CORE	Vulnerable populations	• MAPP partner – Douglas	A community collaborative

COLLABORATOR	SECTOR	AREAS	S OF SERVICE*	Description of Expertise
G. Cecil Pruett Community Center Family YMCA John Hicks, Executive Director	Non-profit for vulnerable populations	•	Key Informant – Cherokee	Focuses work on three key areas, because nurturing the potential of kids, helping people live healthier, and supporting neighbors are fundamental to strengthening communities.
Franklin Road Weed & Seed Program	Community collaborative	9		Helps rebuild and restructure communities that have suffered because of criminal activity and social decay. The program encourages residents to work with law enforcement agencies to deter crime, identify resources and restore the community.
Emory University James Curran, Dean, Rollins School of Public Health	Higher Education	•	Cobb2020 Advisor	One of the world's leading research universities. Its mission is to create, preserve, teach and apply knowledge in the service of humanity.
Emory-Adventist Hospital at Smyrna Bob Crowe, Assistant VP, Emergency & Imaging Services	Hospital	•	Cobb2020 partner Cobb MAPP Steering Committee Cobb MAPP Implementation Team Member – Access to Health Services	Strengthens the communities by extending the healthcare ministry of the Seventh-Day Adventist Church.
East Marietta Drugs & the Institute of Wellness Jonathan Marquess, PharmD	Pharmaceuticals	•	Cobb MAPP Implementation Team Member	Community pharmacy
East Cobb Business Association	Employers	•	Key Informant - Cobb	Seeks to transform East Cobb by developing business leaders through networking and education with an emphasis on community.
(Community Organizing Resources for Excellence) Amanda Bryant, Executive Director		•	Access to Health Services Implementation Team Member - Douglas	representing non-profits, civic organizations, health and human services, education, law enforcement, churches, families and youth. This partnership strives to assess and evaluate present needs and resources for children and families while searching for additional resources to fill in gaps in services and discourage duplication of services

Georgia Department of Public Health	State health department/ Vulnerable populations	•	Community Strengths & Themes Workshop Participant	The lead department entrusted by the people of the state of Georgia with the
Dan Fesperman, Obesity Project Manager		•	Cobb MAPP Implementation Team Member – Healthy Lifestyles	ultimate responsibility for the health of communities and the entire population.
Brenda Fitzgerald, Commissioner		•	Cobb2020 Advisor	
Yvette Daniels, Director of Health Promotion		•	Community Transformation Grant Leadership Team	
Bernita Frazier, MPH, PhD, Performance Improvement Manager		•	Community Strengths & Themes Workshop Participant	
Georgia Family Connection Program (Cherokee & Paulding counties)	Community collaborative targeting children	e •	Key Informant - Paulding	Strives to improve the quality of life for their children and families through collaboration.
Gaye Morris Smith, Executive Director	r			
GlaxoSmithKline	Pharmaceutical company	•	Cobb2020 partner MAPP Steering Committee	Global healthcare company that researches and develops
Eric Klein, Senior Executive, Public Health Account Manager				an innovative medicines and brands in pharmaceuticals, vaccines and consumer healthcare.
Gold's Gym	Healthy lifestyles	•	MAPP partner - Douglas	Fitness facility in Douglasville – asset for healthy lifestyles
Tom Butler				
Good Samaritan Health Center of Cobb	Health clinic Vulnerable populations	•	Cobb2020 partner Cobb MAPP Steering Committee	Exists to provide quality primary care medical and dental services to the working
Kacie McDonnell, MPA, Chief Executiv	ve	•	Cobb MAPP	poor of our community
Officer			Implementation Team Member – Access to Health Services	delivered at an affordable cost, providing these families with a medical home
GreyStone Power Corporation	Employers	•	MAPP partner - Douglas	A member-owned electric cooperative dedicated to
Tim Williams, Vice President, Corporate & External Affairs				providing our members with the best electric service at the lowest possible rates.
Healthcare Georgia Foundation	Foundation	•	Cobb2020 partner Cobb MAPP Steering	Advances the health of all Georgians and to expand
Andrea Young Kellum, Program Office	er	•	Committee Community Strengths & Themes Workgroup Participant	access to affordable, quality healthcare for underserved individuals and communities
COLLABORATOR	SECTOR	AREAS	OF SERVICE*	Description of Expertise
HighLand Productions, Inc.	Third-party consultant	•	CHNA written report	A healthcare marketing

Meridith M. Kelly, President		and Implementation Strategy consultant and writer	communications and consulting company
Highland Rivers Health	Safety net provider	Key Informants – Bartow	Provides community-based neurobehavioral health care
Jason Bearen, Chief Executive Officer			services and resource collaboration for individuals
Kathleen Varda, Director of Strategy and Business Development			and families to improve quality of life.
Hispanic Health Coalition of Georgia	Minority populations	 Community Transformation Grant 	A non-profit organization created to advance health
Heidy Guzman, Executive Director		Leadership Team	policies that will improve access to services for Hispanic children and adults throughout the state. It was founded in 1990 and currently is Georgia's only state-wide organization focusing on Latino/Hispanic health
Junior League of Douglas County	Service organization	MAPP partner - Douglas	A non-profit organization of women, who have been the
Kathy Patman, Community Volunteer			driving force behind initiatives to make the Douglas County community healthier and more vital
Kaiser Permanente Beth Spinning, LMSW, Manager,	Managed care system	 Cobb2020 partner Cobb MAPP Steering Committee 	Provides health care plans to its members nation-wide offering integrated care health
Medicaid and Special Populations		 Cobb MAPP Implementation Team Member – Access to Health Services 	care plans
Kennesaw State University	Third-party consultants	Cobb Focus Group facilitators	Integrated managed care consortium
Drs. Anne Hicks-Coolick & Janice Long, Associate Professors			
Kaiser Permanente	Managed care system	 Cobb MAPP Implementation Team 	Integrated managed care consortium
Pat Guerry, Senior Director, Strategic Marketing & Product Development		Member – Healthy Lifestyles	
Kennesaw State University	Higher Education	Cobb2020 partnerCobb MAPP Steering	The third-largest university in Georgia with more than
Dr. Richard Sowell, Dean		 Committee Community Strengths & Themes Workshop Participant 	24,600 undergraduate and graduate students representing 132 countries (2013 stats)
Kiwanis Club of Marietta Lisa Crossman, Director of Clinical &	Civic organization	Cobb2020 partnerCobb MAPP Steering	Service organization with a special outreach to children in
Prevention Services		Committee	our community
COLLABORATOR	SECTOR	AREAS OF SERVICE*	Description of Expertise

Live Healthy Douglas Coalition (Cobb & Douglas Public Health) Bev Kartheiser, Program Chair &	Public health	·	Empowers Douglas County to create a drug-free and healthy community – part of Cobb & Douglas Public Health
Health Educator			cobb & boughts I ublic Health
Lockheed Martin	Employers		Specializes in research, design, development, manufacture
Rania Washington, Human Resources Director		Healthy Lifestyles	and integration of advanced technology systems, products and services.
Magnetic North, LLC	Third-party consultant	facilitator and report writer	Consultant and facilitator
Ron Chapman, Consultant		 Bartow & Cherokee counties Cobb MAPP design consultant and facilitator 	
Marietta City Health Clinic Shannon Barrett, Interim Human Resources Director	Health Clinic		Provides healthcare and services to the Marietta community
Marietta City Schools	School system	 Cobb MAPP Steering 	Develops programs, projects and services designed to meet
Donna Ryan, Ph.D., Assistant Superintendent of Special Services		 Cobb MAPP Implementation Team Member – Healthy Lifestyles 	the unique needs of our diverse student population by using system, school, grade level, and student specific data – benchmarks - to meet the needs of all learners
Cindy Culver, Director of School Nutrition		 Cobb MAPP Implementation Team Member – Healthy Lifestyles 	
Marietta Daily Journal/Neighbor Newspapers, Inc. Otis Brumby, III, Executive Vice President	Public service	 Cobb2020 Advisor Community Transformation Grant Leadership Team 	Community newspaper
McCleskey-East Cobb YMCA	Community coalition		Offers programs for youth development, healthy living
Rebecca Shipley, Executive Director			and social responsibility
MUST Ministries Dr. Ike Reighard, President and CEO	Non-profit serving vulnerable populations	 Community Transformation Grant 	Serves neighbors in need by transforming and restoring lives and communities in response to Christ's call.
COLLABORATOR	SECTOR	<u>'</u>	Description of Expertise
National Alliance on Mental	Mental Health		Advocates for access to

Illness (NAMI)			services, treatment, supports and research and is steadfast in its commitment to raise awareness and build a community for hope for all of those in need
Ninth District Georgia PTA Terry Fast, Parliamentarian of the Executive Committee	Residents/PTA	Cobb2020 partnerCobb MAPP Steering Committee	Grows and strengthens the organization to better serve the children)
North Star Church	Faith-based organization	• Key Informant - Cobb	Exists to show God's love in such a way that people exchange ordinary living for an extraordinary life through the transforming power of Jesus Christ.
Northwest Georgia Public Health District Lisa Greeby, Health Services Program Manager	Public health	Key Informant - Bartow	Protects and improves the health of the more than half million residents of the 10-county Northwest Georgia Public Health district. Through a variety of programs, community partnerships and services, we oversee environmental health, disease control and community and family health.
Paulding County Health Department Stacey Amsbaugh	Public health	Key Informant - Paulding	Takes care of the health needs of the county including screenings, child health checks and immunizations
Paulding County Juvenile Court Sandra Miller, Juvenile Court Judge	Justice system	Key Informant - Paulding	Promotes the protection and safety of children, families, and the community by means of treatment, rehabilitation, and supervision.
Paulding County School District Christy Ragsdale, Supervising Nurse	School system	Key Informant - Paulding	Provides a safe, healthy, supportive environment focused on learning and committed to high academic achievement.
Paulding County Senior Center Libby Spencer, Director	Senior services	Key Informant - Paulding	Conducts programs for those 55 years old and older living in the community. As a nutrition site for the County, over 100 seniors enjoy meals each day, either on-site or through the Meals on Wheels program. Provides transportation to those who need it.
COLLABORATOR	SECTOR	AREAS OF SERVICE*	Description of Expertise

Paudling Family Connection Children Cabinet* Nina Lauter, Coordinator *Part of Family Connection, a Georgia statewide initiative of 159 community collaborative partnerships committed to making measurable improvements for children and families in Georgia.	's Child advocacy	 Key Informant – Paulding 	Serves as the local decision- making body, bringing community partners together to develop, implement, and evaluate plans that address the serious challenges facing Georgia's children and families.	
Pricewaterhouse Coopers Matthew D. Petroski Pricewaterhouse Coopers LLP Manager, Exempt Organizations Tax Services	Third-party consultant	Consultants for outlining CHNA tax law requirements	Consultants focusing on audit and assurance, tax and consulting services and reviewers of CHNA for compliance with tax law requirements	
Renovacion Conyugal, Inc. (Marriage Renewal) Belisa M. Urbina, Founder/Executive Director	Minority organization	Cobb2020 partnerCobb MAPP Steering Committee	Supports Latino families in marriage building and parenting	
South Cobb Business Association Wayne Dodd, Past-President	Employers	Cobb2020 partnerCobb MAPP Steering Committee	Supports South Cobb's business community	
Smyrna City Government	City government	Key Informant - Cobb	Represents more than 50,000 residents in Cobb County	
United Way Catherine Owens, Regional Director	Non-profit organization representing vulnerable populations		A non-profit that engages all community segments to drive sustainable change in education, income, health and homelessness	
Cynthia Wainscott, Community Mental Health Advocate	Mental Health	Key Informant - Bartow	Mental health expert and advocate	
WellStar Cobb Hospital Kem Mullins, President of WellStar Cobb Hospital	Hospital	WellStar Health System Advisor	One of five WellStar non-profit hospitals. Located in Austell primarily serving Cobb, Douglas and Paulding counties.	
WellStar Community HealthCare Allen M. Hoffman, MD, Executive Director	Community clinics	 Cobb2020 partner Cobb MAPP Steering Committee Key Informant - Cobb Cobb MAPP Implementation Team Member - Access to Health Services Lead CHNA Assessor for WellStar Community Transformation Grant Leadership Team Cobb MAPP survey committee team member 	Creates and delivers health improvement designed to reduce the health and economic impact of the most common chronic conditions and focus on their prevention. Advocates the patient-centered medical home (PCMH) to guide quality improvement and disease management to meet the needs of the chronically ill in a more proactive, engaging way to prevent and curb the effects of chronic conditions.	
COLLABORATOR	SECTOR	AREAS OF SERVICE*	Description of Expertise	

WellStar Douglas Hospital Craig Owens, President of WellStar Douglas Hospital	Hospital	 WellStar Health System Advisor 	One of WellStar's five non- profit hospitals. Located in Douglasville, GA primarily serving Douglas County.
Christopher Shane Greene, Executive Director, Hospital Operations and Finance		MAPP partner - Douglas	
WellStar Health Place Allan Bishop, Executive Director, WellStar Retail Services	Healthcare system	 Cobb MAPP Implementation Team Member – Healthy Lifestyles 	A medically-based fitness center to promote healthy lifestyles with degreed exercise specialists, registered and licensed dietitians and massage therapists.
 Kim Menefee, Senior Vice President, Public and Governmental Affairs Jimmy Swartz, Vice President, Accounting David Englett, Manager of Reimbursement Ebenezer N.Erzuah, Director of Reimbursement Joe Brywczynski, Senior Vice President, Health Parks Development Caroline Aultman, Executive Director, Strategic Planning 		 WellStar Kennestone Hospital CHNA Steering Committee members Community Benefits Program Representatives 	Provided oversight, accountability and work flow timelines for the CHNA process and reporting for WellStar hospitals.
WellStar Health System Cecelia Wagoner, Assistant Vice President, Corporate & Community Health Donna Kremer, MDiv, RN,	Health system	 Community Strengths & Themes Workshop Participant Cobb MAPP Implementation Team - Healthy Lifestyles 	A not-for-profit health system recognized as a national leader in comprehensive care. Creates and delivers high quality, hospital, physician, and other healthcare related services that improve the health and wellbeing of individuals and communities.
WellStar Congregational Nurse Network		 Community Strengths & Themes Workshop Participant 	
Melissa Box, Chief Nursing Officer		 Access to Health Services Implementation Team Member - Douglas 	
WellStar Kennestone Hospital Dan Woods, President of WellStar Kennestone Hospital	Hospital	WellStar Health System Advisor	One of WellStar's five non- profit hospitals. Located in Marietta, GA primarily serving Cobb, Cherokee, Paulding, and Bartow counties.

COLLABORATOR	SECTOR	AREAS OF SERVICE*	Description of Expertise		
WellStar Paulding Hospital	Hospital	WellStar Health SystemAdvisor	One of WellStar's five non- profit hospitals. Located in		
Mark Haney, Senior Vice President of Real Estate and Construction and President of WellStar Paulding Hospita	al		Dallas, GA primarily serving Paulding county.		
WellStar Windy Hill Hospital	Long-Term Acute Care Hospital	WellStar Health System Advisor	One of WellStar's five non- profit hospitals. Located in		
Lou Little, President, WellStar Windy Hill Hospital			Marietta, GA serving all five counties and surrounding counties.		
West End Clinic	Federally Qualified Health Center (FQHC)	Key informant – Cobb Access to Health Services	Serves a variety of Federally designated medically		
Karen Williams, Associate Vice President, Programs		sub-committee member	underserved area/population		
West Georgia Technical College	Higher education	MAPP partner - Douglas	A unit of the Technical College System of Georgia (TCSG)		
Lisa Doney, Associate Provost			providing education for a seven-county service area that includes Carroll, Coweta, Douglas, Haralson, Heard, Meriwether, and Troup.		
Young Women's Christian Association	Vulnerable populations	Key informant - Cobb	Dedicated to eliminating racism, empowering women and promoting peace, justice, freedom and dignity for all through programs, economic empowerment, and health and safety.		

*Areas of Collaboration Defined:

• Key informants (KIs):

<u>Cobb and Douglas:</u> Influential health and community leaders within Cobb County were identified by Cobb2020's MAPP Steering Committee. Through snowball sampling, 20 Key Informants were interviewed for up to one hour. *Per Cobb & Douglas Public Health, the identities of the Key Informants are not able to be disclosed.* Key Informants represented different sectors of the Cobb community including healthcare, government, business, social service agencies, law enforcement, and the religious community and were in their current job position for an average of 7.42 years and Cobb County residents for an average of 19.56 years.

<u>Paulding, Cherokee and Bartow:</u> Leaders within these counties were identified by representatives from the Public Health Departments. The survey instrument was a slightly modified version of the one developed and validated in Cobb County.

- Cobb2020 Advisors/Steering Committee from Cobb and Douglas Counties: Organization and individual partners/key leaders from many parts of the community on a state, regional and local level who contributed resources and time to the Cobb MAPP process. Led by Jay Dillon, Director of Communications for Cobb County School District and Dr. Jack Kennedy, District Health Director for Cobb & Douglas Public Health.
- Community Strengths and Themes Workshop participants (one of the four community assessments conducts by MAPP) resulted in the focus group report from Cobb2020

- Cobb MAPP Implementation Teams Healthy Lifestyles & Access to Health Services formed in summer of 2012 to improve access to quality services for the medically underserved population in Cobb County. Recommendations form the basis for MAPP Stage 6 Action Planning.
- Cobb MAPP Survey Committee Members-Developed the 44-question telephone survey conducted by Kennesaw State University's A.L. Burruss Institute for Public Service and Research polling 1,244 adults ages 18-94.
- **Douglas MAPP partners and Implementation Team Members** Access to Health Services community stakeholders representing Douglas County in the MAPP process lead by Cobb2020 and Cobb & Douglas Public Health.
- Community Transformation Grant (CTG) Leadership Team gave oversight to the grant awarded from the Centers for
 Disease Control and Prevention (CDC) in October 2011 to Cobb and Douglas Public Health in support of community
 level efforts to reduce chronic disease such as heart disease, cancer, stroke, and diabetes. The CTG promotes healthy
 lifestyles especially to population groups experiencing the greatest burden of chronic disease, to improve health,
 reduce health disparities and control healthcare spending.
- **WellStar Health System Advisor** –Senior leadership representing WellStar's five non-profit, community-based hospitals.

9 - Additional CHNA Collaborators – MAPP Rosters from *Forces of Change* (Sept. 30, 2011) and *Local Public Health Systems* assessment work days (Oct. 4, 2011)

Partners	Participant	Title
Cobb Community Services Board	Mr. Bryan Stephens	Director Cobb County Outpatient Services
Marietta Kiwanis Club	Ms. Lisa Crossman	Director of Clinical & Prevention Services
Good Samaritan Health Center	Ms. Kacie McDonnell	
Atlanta Regional Commission	Ms. Jennifer Curry	Health & Wellness Coordinator for the Aging Division
City of Marietta	Ms. Beth Sessoms	Economic Development Manager
South Cobb Business Association	Mr. Wayne Dodd	President South Cobb Business Assoc.
Cobb Chamber of Commerce	Mr. Slade Gulledge	Government Relations/ Area Councils Manager
Healthcare Georgia Foundation	Ms. Andrea Young Kellum	Program Officer
Cobb Community Foundation	Ms. Robin Bradley	
Emory-Adventist Hospital	Mr. Bob Crowe	Asst. VP Emergency & Imaging Services
WellStar Health System	Dr. Allen Hoffman	Executive Director WellStar Community Clinics
Cobb & Douglas Public Health	Dr. Jack Kennedy (Vice Chair)	District Health Director
American Cancer Society		Senior Community Manager
Kaiser Permanente	Ms. Beth Spinning	Manager Medicaid and Special Populations
Renovacion Conyugal, Inc.	Ms. Belisa M. Urbina	Founder/Executive Director
City of Kennesaw	Ms. LisaRae Jones	Director of Human Resources
Austell Community Task Force	Mr. Michael Murphy	Chairman
GlaxoSmithKline	Mr. Eric Klein	Sr. Executive Public Health Account Manager
Cobb County Sheriff's Office	Ms. Lynda Coker	Chief Deputy Sheriff
District 9 PTA	Ms. Terry Fast	
Marietta City Schools	Dr. Donna Ryan	Assistant Superintendent for Special Services
Cobb County School District	Mr. Jay Dillon (Chair)	Director of Communications

^{***}Not included are the Forces of Change Assessment Day (Sept. 30, 2011) and Local Public Health Systems Assessment Day (Oct. 4, 2011) community participants. Attendee rosters below.

Kennesaw State University	Dr. Richard Sowell	Dean Kennesaw State University
Cobb County Government	Ms. Cheryl Mayerik	
McCleskey-East Cobb YMCA	Ms. Rebecca Shipley	Executive Director

Name	Organization
Charlotte Fulton	Douglas County Schools
Elizabeth Franco	GA Department of Public Health
Erica Tindell	WellStar
Gordon Freyman	GA Department of Public Health
Jason Milhollin	Douglas County EMA
Joy Wells	Cobb & Douglas Public Health
Kevin Eccles	United Way
Pam Blackwell	Cobb & Douglas Public Health
Sabrina Watson	Division of Children and Family Services
Agnes Brown	Cobb & Douglas Public Health
Alicia Thompson	WellStar
Amanda Bryant	Douglas CORE
Bev Kartheiser	Cobb & Douglas Public Health
Darlene Foote	Cobb & Douglas Public Health
David Jenkins	Motivational Fitness
Dorothy Sparks	Les Soeurs
Gabe Delgado	Douglasville Sentinel
Gordon Pritz	Douglas County Schools
James Harper	First Presbyterian Church
John Barker	Douglasville Patch
Judi Davis	Pregnancy Resource Center
Kathy Patman	Junior League
Kelly Hunter	City of Douglasville
Mattie McClurkin	Head Start of Douglas County
Steve Hord	Boys and Girls Club
Suvess Ricks	Douglas County Schools
Tim Williams	GreyStone
Tom Butler	Gold's Gym
Wes Tallon	Douglas County Communications
Winston Jones	Douglas County Sentinel
Bennett Oliver	City of Douglasville Parks and Recreation
Bernard Griffin	GA Department of Agriculture
Chris Womack	City of Douglasville
Ed Landers	Douglas County Sheriff's Office
Eric Linton	County Manager
Gary Dukes	Douglas County Parks and Recreation
Jack Kennedy	Cobb & Douglas Public Health
Judge Peggy Walker	Douglas County Juvenile Court
Lisa Crossman	Cobb & Douglas Public Health

Robert Gore	Cobb & Douglas Public Health
Scott Spencer	Douglas County Fire/EMS
Tim Collins	Chapel Hill News View
Tom Worthan	Douglas Board of Health
William Osborne	City of Douglasville
Name	Organization
Becky Jones	Grace Assisted Living Of Douglas County
Beth Spinning	Kaiser
Christine Steadman	DC Community Services Board
Cindy Richards	The Good Samaritan Center
David Aten	The Community Health Center of Austell
Emily Frantz	Cobb & Douglas Public Health
Frank Smith	The Church at Chapel Hill
Gina Brandenburg	Tanner
Healther Nutter	United Way
Jane Hibbard	Vista Care Hospice of Douglasville
Jaswant Chaddha	Atlanta West Women's Center
Juanita Clay	Gift of Love Services
Karla Ayers	Cobb & Douglas Public Health
Richard Hagan	Douglas County Senior Services
Shane Greene	WellStar
Teresa Smith	SHARE House Family Violence and Crisis Center
Terri Bradley	The Douglas County Homeless Shelter
Bernita Frazier	GA Department of Public Health
Dee Benitz	Cobb & Douglas Public Health
Jop Durrence	Cobb & Douglas Public Health
Karen Stroud	Public Education Trust
Ken Reaves	Georgia Highlands College
Lisa Doney	West Georgia Technical College
Madison Campbell	American Heart Association
Melissa Box	WellStar
Shawn Smith	Sanofi Pasteur
Stephanie Rakestraw	GreyStone Power Foundation
Carol Jakeway	GA Department of Public Health
Debbie Freeman	American Cancer Society

Data Collection Process & Methods

10 - Combined Cobb MAPP and WellStar Health Indicator Comparison Chart

2010 General Population Description	CC*	DC**	PA**	BA**	Ch**	Georgia	US	HP2020 Goal
CRCT Reading Scores 3 rd grade meets/exceeds (11-12) ¹	92.4	90	91.6	93.9	96.1	90.51		Goui
Key Drivers of Poor Health	Cobb	Douglas	Paulding	Bartow	Cherokee	Georgia	US	HP2020 Goal
Percentage without a high school diploma ²⁴	9.85	13.65	14.13	21.65	11.06	16.52	16.8%	
Percent in Poverty (< or = 100% FPL) ²	10.62	11.30	8.18	14.01	7.39	15.71	15.3%	
Persons without health insurance ²⁵	18.4	17.7	13.3	20.6	15.2	19.4	15.2%	0% ³
Maternal /Child Health (per 1,000)	Cobb	Douglas	Paulding	Bartow	Cherokee	Georgia	US (09)	HP 2020 Goal
Infant Mortality Rate (2010) ⁴	5.6	8.1	5.7	6.7	4.6	6.3	6.14 (10) ⁵	6.0 ³
% Low Birth Weight (2011) ⁴	8.2%	10.1%	6.8%	7.1%	7.2%	9.4%	8.2 ⁶	7.8 ³
% Very Low Birth Weight (2011) ⁴ less than 1500 grams	1.7%	2.0%	1.2%	0.9%	1.2%	1.8%	1.5 ⁶	1.4 ³
Late or No Prenatal Care (2006) ⁴	6.6	15.2	no data	12.2	7.6	1.3	7.1 (07) ⁷	
Adolescent Pregnancy Rate (15-17) (2011) ⁴	11.3	15.7	8.8	22.1	9.7	18.9	36.8(08) ⁸	36.2 ³
% Repeat Births Teens (15-17) (2010) ⁴	11.9%	9.9%	14%	12.3%	8.6%	12.4%		
Births & % Reported Tobacco Use (2011)4	1.9	5.8	6.8	13.3	4.9	6.0%		
2008 AA Deaths (per 100,000)	Cobb	Douglas	Paulding	Bartow	Cherokee	Georgia	US (09)	HP 2020 Goal
Cardiovascular Disease (2010) ⁴	207.1	263.9	181.7	263.8	241.5	252.1	234.8 9	
Stroke (2010) ⁴	34.8	47.8	38.2	59.8	45.7	44.8	39.0 ⁵ (10)	33.8 ³
Lung Cancer (2010) ⁴	42.2	64.0	57.6	71.6	40.6	48.7	48.5 ⁹	45.5 ³
Stroke (2010) 4	34.8	47.8	38.2	59.8	45.7	44.8		
Diabetes (2010) ⁴	14.8	15.5	19.1	13	11.3	22.7	20.9 ⁹	65.8 ³
YPLL 75 Motor Vehicle Crashes (2008) ⁴	192.6	453.4	363.1	386.9	247.8	420.1	12.5 ⁹	12.4 ³
2004-2008 AA Cancer Incidence per 100,000	Cobb	Douglas	Paulding	Bartow	Cherokee	Georgia	US	HP2020 Goal
Lung and Bronchus ¹¹	58.90	82.60	93.90	100.40	82.30	71.60	67.20 12	
2010 Hospitalizations per 100,000	Cobb	Douglas	Paulding	Bartow	Cherokee	Georgia	US	HP 2020 Goal
Ambulatory Care Sensitive	15.3	17.0	15.6	19.8	14.7	19.1	30.0	
Conditions (% of Discharges) ⁴ Diabetes ⁴ (discharge rate)							(07) ¹³	
	129.5	207.7	130.3	241.6	98.1	179.7	226 (09) ¹⁴	
Pneumonia (2010) ⁴	194.2	239.6	241.7	361.3	239.4	303.8	374 (09) ¹⁴	

2010 Self-reported BRFSS Data (%)	Cobb	Douglas	Paulding	Bartow	Cherokee	Georgia	US	HP 2020 Goal
Overweight Adults ²⁴	37.57	39.15	36.29	40.0	32.83	36.18	36.31	
Obese Adults ²⁴	23.30	30.70	26	25.30	27.20	28.15	27.35	30.6
								(age 20+) ³
Physical inactivity ²⁴	19.80	23.90	23.80	21.80	19.60	25.30	24.66	·
Less than 5 fruits/vegetables daily 24	70.10	84.40	74.60	77.60	76.60	76	75.92	
Smoking ²⁴	14.80	15.40	20.60	26.40	17.60	19.40	19.27	12.0 ³
Diabetes (Prevalence) ²⁴	9.10	10.30	10.90	9.30	7.80	10.32	8.77	
High Blood Pressure	17.33	8.33	31.96	7.95	18.46	19.83	21.74	
Management(not taking								
medications for High Blood								
Pressure) ²⁴								
High Cholesterol (2009) ²⁴	36.1	33.7 (04-	No Data	No Data	No Data	37.0	37.4	13.5 ³
		07,District						
Cholesterol Check (Ever) ²⁴	87.7	84.75	No Data	No Data	No Data	82.0	80.6	82.1 ³
Heavy Drinking (Adults) ²⁴	15.90	10	10.3	16.10	16.50	3.8	4.9	
Cervical Cancer Screening (Pap	85.50	82.30	80	79.80	86.50	74.32	73.97	
Smear in past 3 years) ²⁴								
Breast Cancer Screening (% female	67.65	62.85	64.21	64.28	63.84	63.61	65.37	
Medicare enrollees who received								
Mammogram in past two years) ²⁴								
Colon Cancer Screening	62.40	No data	No data	No data	62.40	48.42	51.79	
(Sigmoid/Colonoscopy adult men								
age and older) ²⁴								
Access to Primary Care (number	60.74	40.02	13.34	41.93	36.38	21.7	16.7	
primary care physicians per 100,000								
population								3
Pneumonia shot, 65+ ¹⁸	69.20	No data	74.20	75.90	64.90	38.75	55.68	90.0 ³
2011-12 GA Student Health Survey	CC	DC	PC	ВС	CC	Georgia	US	HP 2020
Data (% 12 th)			_				20	Goal
Alcohol Use, past 30 days ²¹	28.11	24.77	31.57	34.39	39.68	29.01	41.8 ²⁰	3
Tobacco Use, past 30 days ²¹	16.93	14.88	23	28.92	25.45	19.31	19.5 ²⁰	16.0 ³
Marijuana Use past 30 days ²¹	19.81	13.44	17.15	19.93	20.13	16.91	20.8 ²⁰	6.0 ³
Other Drugs past 30 days ²¹	10.91	8.54	7.42	11.46	11.21	8.64	20	
5 fruits/vegetables ²¹	56.43	53.60***	46.91***	43.03**	53.92****	51.87** **	22.3 ²⁰	
21 21 21 21	****			**	45.46		22.5	25.4.15
More than 4 hours T.V. time daily ²¹	16.41	24.35	22.42	17.82	15.46	19.79	32.8	26.1 (2
							(3hrs +) ²⁰	hrs+) ³
Students Learning about HIV past year ²¹	64.11	53.25	43.03	41.27	40.40	50.48	87.0 ²⁰	
Considered Suicide past year ²¹	9.35	9.97	7.91	8.99	10.14	8.92	13.8 ²⁰	
*CC - Cohb County School		•	•	•	•	•		

^{*}CC - Cobb County School

Sources:

- Georgia Department of Education, School Reports by District, 2011-2012 Report Card.
- 2. U.S. Census Bureau. *American Community Survey 2006-2010, 5 Year Estimates.*
- 3. Office of Disease Prevention and Health Promotion (ODPHP), U.S. Department of Health and Human Services (HHS). *Healthy People 2020*.
- 4. Georgia Department of Community Health, Division of Public Health, Office of Information and Policy. *Online Analytical Statistical Information System (OASIS)*.
- 5. Centers for Disease Control and Prevention, National Vital Statistics System, Deaths Preliminary Data for

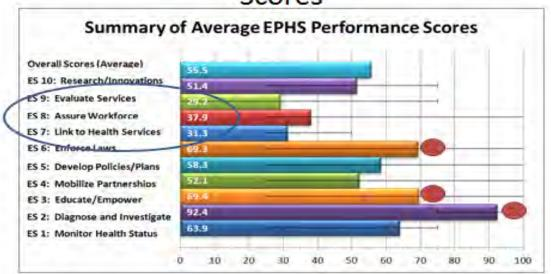
^{**} DC - Douglas County Schools

^{***}Answer to question: Strongly Agree + Agree

- 2010.http://www.cdc.gov/nchs/nvss.htm
- 6. Centers for Disease Control and Prevention, National Vital Statistics System, Births: Final Data for 2009.
- 7. Centers for Disease Control and Prevention, National Vital Statistics System, Births: Final Data for 2007.
- 8. Guttmacher Institute. U.S. Teenage Pregnancies, Births and Abortions: National and State Trends and Trends by Race and Ethnicity.
- 9. Centers for Disease Control and Prevention, National Vital Statistics System, 2009 Mortality Multiple Cause Micro-data Files.
- 10. Centers for Disease Control and Prevention, Injury Prevention & Control: Data& Statistics (WISQARS), Years of Potential Life Lost (YPLL) 1999-2009.
- 11. Georgia Department of Community Health, Division of Public Health, Georgia Comprehensive Cancer Registry.
- 12. National Cancer Institute, Surveillance Epidemiology and End Results, SEER Stat Fact Sheets: Lung and Bronchus, Nov 10, 2011.
- 13. Center for Disease Control and Prevention, National Hospital Discharge Survey, 2009.
- 14. Center for Disease Control and Prevention, Ambulatory Medical Care Utilization Estimates for 2007.
- 15. Center for Disease Control and Prevention. Sexually Transmitted Diseases in the United States, 2010.
- 16. Georgia Department of Community Health, Division of Public Health, Epidemiology Branch, HIV/AIDS Epidemiology Unit.
- 17. Georgia Department of Community Health, Division of Public Health. *Georgia Immunization Study, 2010 Final Report.*
- 18. Centers for Disease Control and Prevention. Behavioral Risk Factor Surveillance System (BRFSS).
- 19. Georgia Division of Public Health, Obesity Surveillance Data & Reports, 2010.
- 20. Georgia Division of Public Health, Behavioral Risk Factor Surveillance Report, 2007.
- 21. Georgia Department of Education. Georgia Student Health Survey 2011-2012.
- 22. Center for Disease Control and Prevention. Health Youth! YRBSS: Youth Risk Behavior Surveillance System.
- 23. County Health Rankings, University of Wisconsin. www.countyhealthrankings.org. 2012
- 24. CHNA.org.
- U.S. Census Bureau, American Community Survey 2009-2011, 3 Year Estimate

11 - Local Public Health System Assessment Result

LPHSA Results – Essential Service Scores





13 - LPHS Assessment Priority/Performance Strategy Grid



14 - CNHA Prioritization Matrix Template (used in ranking and rating priority health needs)

Health Need	Severity of issue – performs poorly against benchmark	Clear disparities and inequities	Community prioritizes the issue over other issues	Existing attention, facilities and resources are dedicated to the issue	Effective & feasible interventions exist	A successful solution has the potential to solve multiple problems	Opportunity to intervene at the prevention level	Score
Cardiovascular								
Disease								
Lung cancer								
Stroke								
Breast Cancer								
Physical								
Activity								
Healthy Eating								
Smoking								
Obesity								
Alcohol								
Diabetes								
Mental Health								
Air Quality								
Breast Cancer								
(screening)								
Dental Care								
Education								
Sexually								
Transmitted								
Infections								
Access to Care								
Prenatal Care								

Community Facilities, Assets and Resources Not an all-inclusive list

Facilities:

COBB & DOUGLAS PUBLIC HEALTH Healthier lives. Healthier community.

Description

Promotes and protects the health and safety of the residents of Cobb and Douglas counties.

HEALTH CENTERS: **ACWORTH**

Name

4489 Acworth Industrial Drive Acworth, Georgia 30101 (770) 974-3330

COBB COUNTY ENVIRONMENTAL HEALTH

3830 South Cobb Drive, Suite 102 Smyrna, Georgia 30080 770-435-7815

SMYRNA

3830 South Cobb Drive, Suite 200 Smyrna, Georgia 30080 770-438-5105

EAST COBB

4938 Lower Roswell Road Marietta, Georgia 30068 678- 784-2180

LAKE PARK

1955 Lake Park Drive, Suite 300 Smyrna, Georgia 30080 770-432-0012

SOUTH COBB

875 Six Flags Drive Austell, Georgia 30168 678-385-1360

NORTH DOUGLAS

6457 East Strickland Street Douglasville, Georgia 30134 770-489-9686

DOUGLAS COUNTY ENVIRONMENTAL HEALTH

8700 Hospital Drive, 1stFloor Douglasville, Georgia 30134 770-920--7311



WellStar Community Clinics: Pilot nurse-managed health clinic for indigent care

Kennestone Cobb **Douglas** www.wellstar.org 770-793-9250

Serves people ages 55-64 that are uninsured.

Senior Wellness Center Cobb County Senior Center 1150 Powder Springs Road

Suite 100B Marietta, GA 30080 470-956-2500



Cobb and Douglas Public Health Centers

Provides general health information and public health regulatory information to the residents and businesses of Cobb and Douglas Counties

Cobb County Health Center 1650 County Services Parkway Marietta, GA 30008 770-514-2300

Douglas County Health Center 6770 Selman Drive Douglasville, GA 30134 770-949-1970

www.cobbanddouglaspublic health.com



Good Samaritan Health Center at Cobb

1605 Roberta Drive SW Marietta, GA30008 770-419-3120

www.goodsamcobb.org

Federally Qualified Health Center (FQHC)

Focuses on outreach, disease prevention and patient education regardless of insurance status of a patient's ability to pay.

The Family Health Center at Cobb 805 Campbell Hill Street Marietta, GA30060 770-919-0025

Community Health Clinic (CHC) at Sweetwater Valley 6289 Veterans Memorial Hwy. Austell, GA 30168 678-398-6548

A community development block grant programfunded health clinic and overseen by the Community Action Mission Program. The CHC is a low-cost medical and dental office committed to providing care for those in our community.



Community Health Center -Austell

6289 Veterans Memorial Dr. Suite 12-C Austell, GA 30168 770-819-0062

Community health clinic.



Kennesaw State University Service) Community Clinic

www.chcaustell.orog

1407 Cobb Parkway NW Marietta, GA 770-427-98621

The clinic is a collaborative effort with Kennesaw at MUST (Ministries United in State University's WellStar College of Health and Human Service, Center for Community Health Care. A wide range of health and wellness services benefit those who are homeless, underserved and/or uninsured. The clinic is an excellent practice site for student nurses and volunteer clinical practice by faculty members from the School of Nursing.

Luke's Place

Luke's Place Community Wellness Center

948 Front Street Mableton, GA 30126

Designed to provide programs and services to those in need in Mableton, Georgia and the surrounding areas. The clinic is not currently receiving funds or aid from any local, state or federal organization. Staffed by an all-volunteer group of doctors, nurses, social workers and support personnel to the growing health needs of the community.



Life University Outreach Clinics


140 Marble Mill Road Marietta, GA30060 770-426-2946 www.life.edu

Services include chiropractic care, digital imaging, functional rehabilitation, health care classes and nutritional counselling



YWCA of Northwest Georgia

48 Henderson St. SW Marietta, GA 30064 770-427-2902 www.ywcanwga.com Domestic Violence Shelter - restricted to females and children who have recently experienced domestic violence in Bartow, Cherokee, Cobb, Douglas and Paulding county



Bartow Health Access

31 Pointe North Dr. Cartersville, GA 30120 678-535-7216

Charitable medical clinic - organized exclusively for charitable, scientific and educational purposes, to provide accessible health care for those without insurance; more specifically, to create premier health status, in our community, by enhancing, coordinating and providing plans and partnerships, which address

accessibility, accountability, and prevention, education and information

www.bartowhealthaccess.org



Kaiser Permanente Charity Care (by referral)

Managed care organization



Emory Adventist Hospital at Hospital in Cobb County. Smyrna

3949 South Cobb Drive Smyrna, GA30080 770-434-0710



Northside Hospital -Cherokee

201 Hospital Road Canton, GA30114 770-720-5100

Hospital in Cherokee County



Cartersville Medical Center

960 Joe Frank Harris Pkwy. Cartersville, GA30120 770-382-1530

Hospital in Bartow County

Assets:

Name

Cobb and Douglas Public Health (CDPH) partnerships and coalitions including: We CAN! In Cobb Cobb Community Collaborative Cobb Alcohol Task Force CATCH Kids Club

Description

Ways to Enhance Children's Activity and Nutrition (We Can!) is a nationwide initiative developed by the National Institutes of Health.

CATCH Kids Club is a social-based physical activity and nutrition education program designed for elementary school-aged children (grades 3 through 5) in an afterschool/summer setting in afterschool programs in Marietta City schools, Cobb County schools, faith-based and non-profit programs in Cobb County.



Safe Kids Cobb County 114 Cherry Street Suite G Marietta, GA 30060 770-793-7185

Safe Kids partners with police and fire departments, insurance companies, and schools to ensure the safety of Cobb's children.

Lead agencies CDPH and WellStar Health System.



Health

Two Peachtree Street, NW Atlanta, Georgia 30303-3186 404-657-2700

Georgia Department of Public The lead department entrusted by the people of the state of Georgia with the ultimate responsibility for the health of communities and the entire population.



www.health.state.ga.us

Cobb and Douglas County Community Services Board

3830 South Cobb Drive Suite 300 Smyrna, GA 30080 770-429-5000

Cobb County Community Services Board and the Douglas County Community Services Board (CSB) are public agencies created by state law to provide mental health, developmental disability, and substance abuse services. The service areas are Cobb, Douglas, and Cherokee Counties, Georgia.

www.cobbcsb.com

Soul Changers Recovery Foundation

5006 Austell Road Austell, GA 30106

770-428-9326

A drug addiction treatment center offering transportation assistance, clothing, daily spiritual group meetings and other related services. The organization also provides educational classes on nutrition, life skills and relapse prevention.



The Extension

P.O. Box 793 Marietta, GA 30061

770-590-9075 www.theextension.org Serves the community through a long-term, comprehensive Residential Recovery Program for homeless, addicted men and women that is also a source of strength for others suffering from addiction within the community.





2158 Austell Road Marietta, GA 30008

770-436-3273

Good News Counseling Center Provides practical, biblical support regarding changing attitudes and behaviors in relation to God and others.

Cobb County Community Services Board & Douglas County **Community Services Board** 3830 South Cobb Drive, Suite

Smyrna, GA 30080 770-429-5000 www.cobbcsb.com

Provides mental health, developmental disability, and substance abuse services. The service areas are Cobb, Douglas, and Cherokee Counties, Georgia.



Douglas CORE

8565 Courtland Street Douglasville, GA 30134 770-920-7438

A partnership among the government, private sector, citizens, educators, and health and human services organizations of Douglas County. Its mission is to improve the well-being of the community, including support for producing both self-sufficient adults, and strong, healthy, educated families.



Healthcare Georgia Foundation

50 Hurt Plaza **Suite 1100** Atlanta, GA 30303 404-653-0990

Our mission is to advance the health of all Georgians and to expand access to affordable, quality healthcare for underserved individuals and communities.



Mobilizing for Action through **Planning and Partnerships**

(MAPP)

Developed by the National Association of County and City Health Officials (NACCHO).

MAPP provides the framework for community-driven strategic planning for improving community health. Facilitated by public health leaders and involving all community stakeholders, this tool helps communities apply strategic thinking to prioritize public health issues and identify resources to address these issues.



Cobb Schools Foundation

514 Glover St. Marietta, GA 30060 770-426-3390 www.cobbschools foundation.org

PROJECT 2400, created in 2006, is a strategic partnership between the Cobb Chamber of Commerce and the Cobb County School District to help enhance our students' SAT scores, which is now based on a score of 2400. In 2009, the Cobb Schools Foundation became the fiscal agent of Project 2400.



Mableton Farmers Market

The Mable Complex 5239 Floyd Road Mableton, GA

Provides the community of Mableton with readily available access to Georgia grown fresh fruits and vegetables. As an incentive for more of the community to utilize the Farmers Market, vouchers are provided to seniors on a fixed income. In addition, the Farmers Market has a wellness component where organizations including WellStar Kennestone Hospital and Emory Adventist Hospital provide free health screenings for cholesterol, glucose and blood pressure. Supported by Cobb County Parks, Recreation and Cultural Affairs, Cobb Public Health's We Can! in Cobb and the Mableton Improvement Coalition. Ways to Enhance Children's Activity and Nutrition (We Can!) is a nationwide initiative developed by the National Institutes of Health.



Cobb Community Transit

463 Commerce Park Drive Suite 112 Marietta, GA 30060 770-427-2222 www.cobbcounty.org

County bus system

Cobb County Senior Services

Provides an array of services including the operation of

1150 Powder Springs Street Suite 100 Marietta, GA 30064 770-528-5366 www.seniors.cobbcountyga.gov

eight Senior Centers which include three neighbourhood centers, four multi-purpose centers, and the Senior Wellness Center. List of facilities: http://portal.cobbcountyga.gov/index.php?option=com content&view=article&id=678&Itemid=383

Douglas County Senior Services

6287 Fairburn Rd. Douglasville, GA 30134 770-489-3100 Committed to creating opportunities that allow older residents of Douglas County to remain independent and active in their homes and communities.



Cobb Community Collaborative

995 Roswell Street, Suite 100 Marietta, GA 30060 770-514-7212 www.cobbcollaborative.org Convenes community stakeholders to facilitate the sharing of ideas, expertise and resources to meet needs and resolve issues in Cobb County.



Cobb Community Foundation

240 Interstate North Parkway Atlanta, GA 30339 770-859-2329 www.cobbfoundation.com Works with individuals and organizations to create endowment funds which are managed by a team of professional investment advisors. Helps donors connect their charitable interests to a variety of important community needs through grants, specific gifts, and scholarships.



Marietta City Schools 250 Howard Street

Marietta, GA 30060 770-422-3500

www.marietta-city.org

Serves some 8,000 students at eight elementary choice schools—one of which is a Science, Technology, Engineering and Math (STEM) Magnet—one middle school, one sixth-grade school, and one high school.

Resources:

	Name	Description
Cobb2020 Toolkit Resources	Cobb2020	Online resources, toolkits and next steps for healthy change
	http://cobb2020.com/cobb2020 -toolkit-resources.html	<u>)</u>
Live Healthy Georgia Community Resources	OASIS – Online Analytical Statistical Information System	Online resource list for the state of Georgia.
	The Georgia Department of Public Health's online data warehouse	

Paulding Family Connection
Children's Cabinet
2011/2012 Resource Directory

http://www.gafcp.org/fcnetworThis directory contains family-oriented resources k/paulding

located within Paulding and the metro Atlanta area.



Renovacion Conyugal

P.O. Box 146 Acworth, GA 30101 678-363-3079

www.renovacionconyugal.com

The "Renewing Youth" project helps young Latinos to achieve better communication and relationships with family. It provides tools to prevent drug abuse, negative self-esteem, gang involvement, teen pregnancy and alcohol abuse, while helping them adapt to the realities of living in a bicultural society. From the beginning, the program has been prepared, conducted and presented by other teens and young Latinos creating an excellent opportunity for interaction with peers.



Cobb County School District Cobb County Family Resource

Database

Resources are not affiliated with the Cobb County School District.

www.cobbk12.org/FamilyResources.com



Cobb County School **District Social Workers**

514 Glover Street Marietta, GA 30060 770-426-3300

Cobb County School Social Workers exist to provide services to students, families and schools with the primary focus of removing barriers to academic success. School Social Workers are a vital part of the total educational process. They work in collaboration with school psychologists, school counsellors, school nurses, teachers, administrators, parents and various community agencies. Information obtained through these resources is then integrated to provide social, emotional, behavioural, and adaptive functioning support to the student, his or her family, and the school.

http://www.cobbk12.org/centraloffice/studentsuppor t/socialworkers/

CHILD HEALTH SERVICES

Project Towards No Tobacco Use (TNT)

A classroom-based curriculum designed to prevent or reduce tobacco use in youth aged 10 to 14 years managed by Cobb and Douglas Public Health.



Adult and Child Health Services http://www.cobbanddouglaspublichealth.com/



Cherokee Family Violence Center

90 North Street Canton GA 30114 770-479-1703 www.cherokeefamilyviolence. org

Provides emergency shelter and crisis intervention services while fostering affordable housing; offering longer term education and support services; developing community partnerships and institutional awareness of domestic violence issues; and promoting a community standard of zero tolerance for violence in the home.

Traveler's Aid 995 Roswell St. Marietta, GA30060 A social service agencies in Metropolitan Atlanta providing a safety net for low-income travelers, newcomers and residents in crisis.

7034 Glade Road SE Acworth, GA 30102 770-529-6353 www.bartowliveunited.org

New Beginnings Food Outreach A food pantry serving Bartow, Butts, Cherokee, Clayton, Cobb, Coweta, DeKalb, Douglas, Fayette, Fulton, Gwinnett, Henry, Paulding, and Rockdale counties



The Center for Family Resources

995 Roswell St NE # 100 Marietta, GA 30060 770-428-2601 www.thecfr.org

Helps low-income families with employment, education, and housing services; leadership development programs; mentoring opportunities; and temporary financial and food assistance Transitional housing

Helping Hands of Paulding

228 W Spring St Dallas, GA 30132 770-443-1230

www.helpinghandspauldingga. org

A non-profit organization made up of church, community and professional people working together to provide temporary emergency aid for those in need residing in Paulding County, Georgia



Osborne Community Coalition

2050 Austell Rd SW #O2, Marietta, GA 770-433-8810

www.socialwelfareservices.org

Promote healthy life choices for individuals and families leading to the ownership of positive community development and self-sufficiency.



http://www.hhcga.org/

Advances health policies that will improve access to services for Hispanic children and adults throughout the state. It was founded in 1990 and currently is Georgia's only state-wide organization that focuses on Latino/Hispanic health



Salvation Army

8460 Courthouse Square E. #100A Douglasville, GA 30134 770-942-7188

An evangelical part of the universal Christian church. Its message is based on the Bible. Its ministry is motivated by the love of God. Its mission is to preach the gospel of Jesus Christ and to meet human needs in His name without discrimination.



Action Partnership, Inc.

Tallatoona Community Action

406 Martin Luther King Jr. Dr. Cartersville, GA 30120 770-382-5388 www.tallatoonacap.org

Assists low income individuals and families to acquire useful skills and knowledge, to gain new opportunities, and achieve self-sufficiency.

African American Crisis **Assistance Network**

1035 Cobb Industrial Drive Marietta, GA 3066

Feeds the hungry, provides clothing and relief assistance to the less fortunate and orphans, assists the sick and disabled, promotes peace, dignity, and hope for the less advantaged.

678-467-7202 www.aacan.org

Lighthouse Community Ministries Inc.

5376 Church Street Mableton, GA 30126 770-944-1719 Provides the community with a food ministry, bread ministry, clothes closet and also furniture for families in need.



Must Ministries

1407 Cobb Parkway Marietta, GA 30062 770-427-9862 www.mustministries.org Servant leaders in caring for those in need in the Marietta, Smyrna and Canton/Cherokee county communities.



Vision Rehabilitation Services of Georgia

3830 South Cobb Drive Suite 125 Smyrna, GA30080 770-432-7280 www.vrsga.org Assists individuals who are blind or visually impaired so they may function independently in all of their environments. VRS provides practical tools and proven techniques to help our clients carry out their daily activities.



CobbWorks- Workforce Investment Board

463 Commerce Park Drive Suite 100 Marietta, GA30060 770-528-8066 www.cobbworks.org A web-enabled career and education resource.

Communities In Schools of Marietta/Cobb County

316 Alexander Street, Ste. 5 Marietta, GA 30060 678-503-0901 www.cismcc.org The only dropout prevention program in the nation proven to increase graduation rates.



The Extension, Inc.

P.O. Box 793 Marietta, GA 30061 770-590-9075

www.theextension.org

Empowers chemically dependent homeless men and women in Cobb County to become sober, accountable members of society and to serve as a recovery resource for the community. Led by a staff of licensed and certified counsellors, holding some of the highest credentials in the addiction recovery field, we serve the community through a long-term, comprehensive Residential Recovery Program for homeless, addicted men and women that is also a source of strength for others suffering from addiction within the community.

The Center for Children and Young Adults

2221 Austell Road, Suite A Marietta, GA 30008 770-333-9447 www@ccyakids.org Provides safe and nurturing environments with comprehensive services for homeless youth and young adults, who have been abused, abandoned, neglected, or are at risk.



Live Healthy Douglas County Coalition

6457 East Strickland Street Douglasville, GA 30134 770- 949-3139 Making Douglas County a drug-free and healthier place to live by reducing youth substance use and improving lifestyle choices through community collaboration, advocacy and education.

Douglas Alcohol Abuse Prevention Initiative (DAAPI)

Formed through a grant to the Cobb and Douglas Public Health, the organization's vision is for healthy, fully realized Georgians living in communities free of the debilitating effects of substance use & abuse.



The Pantry 5960 Stewart Parkway Douglasville, GA 30135 770-217-0729 Ext 1 A community food ministry in Douglasville.

#